SUBURB FLYOVER REPORT

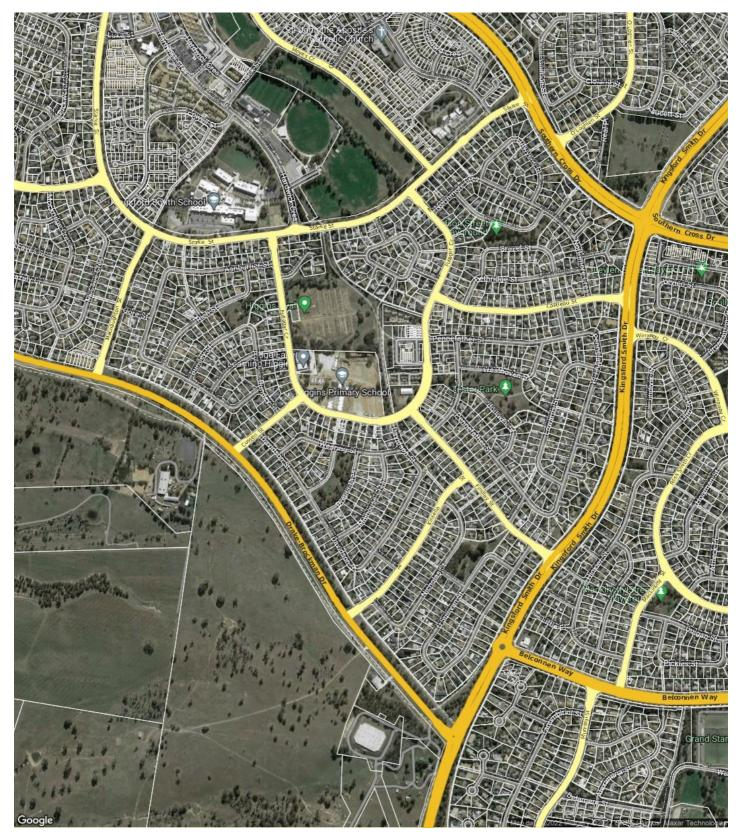
HIGGINS (HOUSE) PREPARED BY: AUCTION ADVANTAGE, PH: 1300347655







HIGGINS - Suburb Map



Prepared on 03/01/2023 by Auction Advantage. © Property Data Solutions Pty Ltd 2023 (pricefinder.com.au)

Auction Advantage 🔊

HIGGINS - Sales Statistics (Houses)

Year	# Sales	Median	Growth	Low	High
2005	50	\$ 302,000	0.0 %	\$ 100,000	\$ 410,000
2006	55	\$ 315,000	4.3 %	\$ 210,000	\$ 400,000
2007	63	\$ 365,000	15.9 %	\$ 60,000	\$ 445,000
2008	58	\$ 370,000	1.4 %	\$ 120,000	\$ 505,000
2009	51	\$ 399,950	8.1 %	\$ 260,000	\$ 594,999
2010	32	\$ 431,375	7.9 %	\$ 156,660	\$ 546,250
2011	39	\$ 425,000	-1.5 %	\$ 230,000	\$ 540,000
2012	40	\$ 435,000	2.4 %	\$ 202,500	\$ 610,000
2013	60	\$ 448,250	3.0 %	\$ 345,000	\$ 657,000
2014	33	\$ 430,000	-4.1 %	\$ 114,000	\$ 565,000
2015	32	\$ 452,250	5.2 %	\$ 373,000	\$ 795,000
2016	39	\$ 492,000	8.8 %	\$ 344,000	\$ 680,000
2017	40	\$ 550,000	11.8 %	\$ 62,542	\$ 781,000
2018	62	\$ 552,500	0.5 %	\$ 270,000	\$ 815,000
2019	45	\$ 576,000	4.3 %	\$ 300,000	\$ 822,000
2020	65	\$ 620,000	7.6 %	\$ 250,000	\$ 805,000
2021	59	\$ 830,000	33.9 %	\$ 10,010	\$ 1,245,000
2022	31	\$ 860,000	3.6 %	\$ 80,000	\$ 1,300,000
2023	0				

Median Sale Price \$860k

Based on 31 recorded House sales within the last 12 months (2022)

Based on a rolling 12 month period and may differ from calendar year statistics

Suburb Growth +3.6%

Current Median Price: \$860,000 Previous Median Price: \$830,000

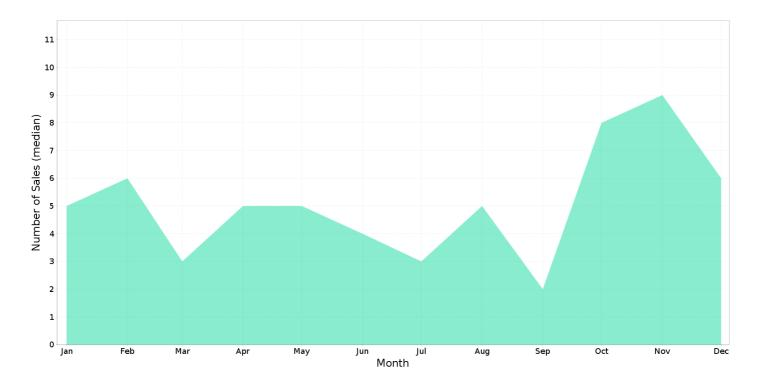
Based on 90 recorded House sales compared over the last two rolling 12 month periods



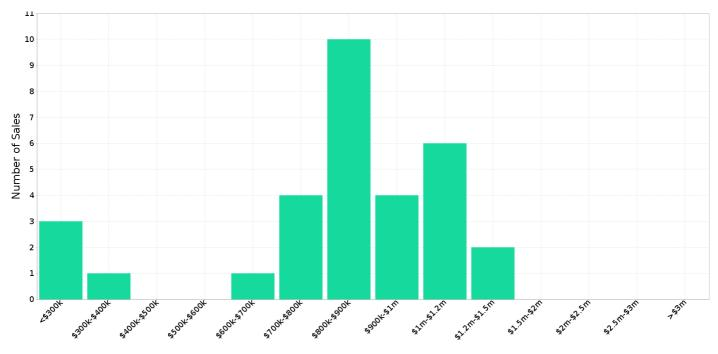
Prepared on 03/01/2023 by Auction Advantage. © Property Data Solutions Pty Ltd 2023 (pricefinder.com.au)



HIGGINS - Peak Selling Periods (3 years)



HIGGINS - Price Range Segments (12 months)

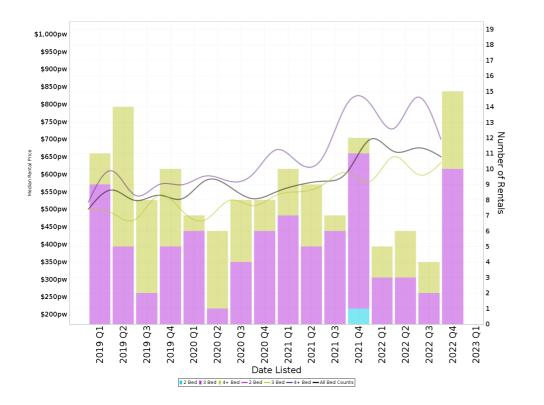


Price Range Segments

Prepared on 03/01/2023 by Auction Advantage. © Property Data Solutions Pty Ltd 2023 (pricefinder.com.au)



Median Weekly Rents (Houses)



Suburb Sale Price Growth



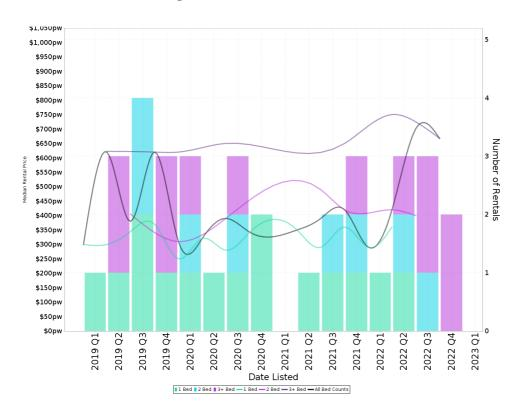
Current Median Price: \$860,000 Previous Median Price: \$830,000 Based on 90 registered House sales compared over the last two rolling 12 month periods.

Suburb Rental Yield



Current Median Price: \$860,000 Current Median Rent: \$535 Based on 43 registered House rentals compared over the last 12 months.

Median Weekly Rents (Units)



Suburb Sale Price Growth

+8.6%

Current Median Price: \$820,000 Previous Median Price: \$755,000 Based on 13 registered Unit sales compared over the last two rolling 12 month periods.

Suburb Rental Yield



Current Median Price: \$820,000 Current Median Rent: \$390 Based on 11 registered Unit rentals compared over the last 12 months.

Prepared on 03/01/2023 by Auction Advantage. © Property Data Solutions Pty Ltd 2023 (pricefinder.com.au)



HIGGINS - Recently Sold Properties

Median Sale Price \$860k

Based on 31 recorded House sales within the last 12 months (2022)

Based on a rolling 12 month period and may differ from calendar year statistics

Suburb Growth

+3.6%

Current Median Price: \$860,000 Previous Median Price: \$830,000

Based on 90 recorded House sales compared over the last two rolling 12 month periods

Sold Properties **31**

Based on recorded House sales within the 12 months (2022)

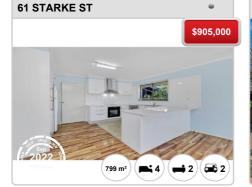
Based on a rolling 12 month period and may differ from calendar year statistics

÷





36 FINDLAY ST



33 O`SULLIVAN ST











Prepared on 03/01/2023 by Auction Advantage. © Property Data Solutions Pty Ltd 2023 (pricefinder.com.au)









Prepared on 03/01/2023 by Auction Advantage. © Property Data Solutions Pty Ltd 2023 (pricefinder.com.au)



HIGGINS - Properties For Rent

Median Rental Price \$535 /w

Based on 43 recorded House rentals within the last 12 months (2022)

Based on a rolling 12 month period and may differ from calendar year statistics

Rental Yield



Current Median Price: \$860,000 Current Median Rent: \$535

Based on 31 recorded House sales and 43 House rentals compared over the last 12 months

Number of Rentals

43

Based on recorded House rentals within the last 12 months (2022)

Based on a rolling 12 month period and may differ from calendar year statistics





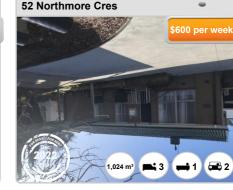
-







52 NORTHMORE CRESCENT





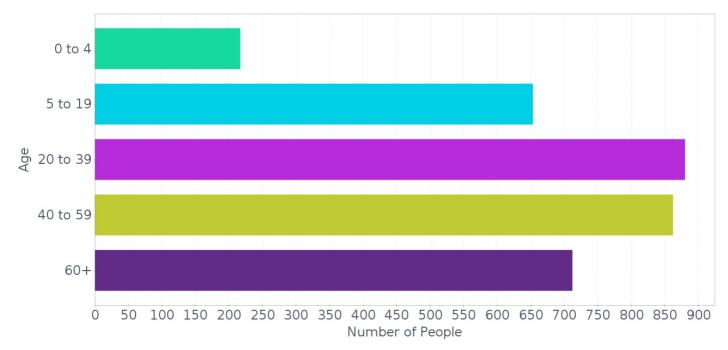




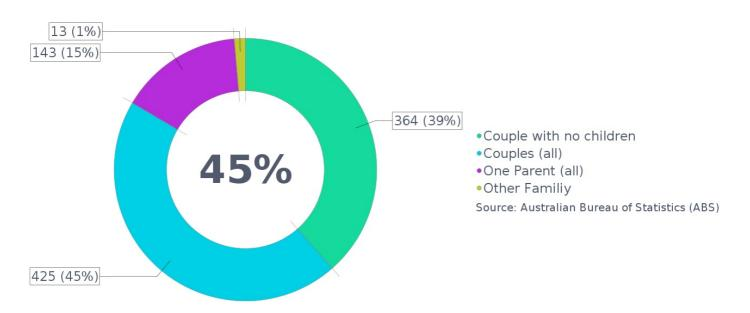
Prepared on 03/01/2023 by Auction Advantage. © Property Data Solutions Pty Ltd 2023 (pricefinder.com.au)



Age of Population (2021)



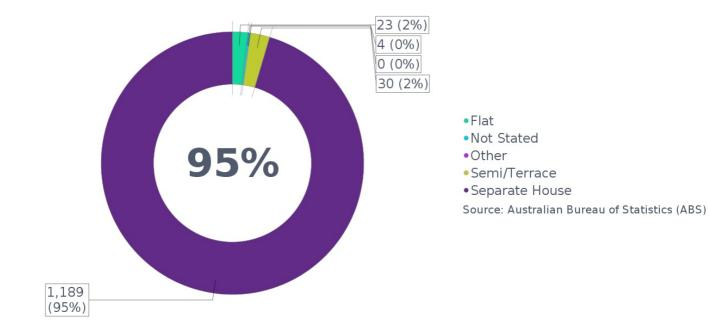
Family Composition (2021)



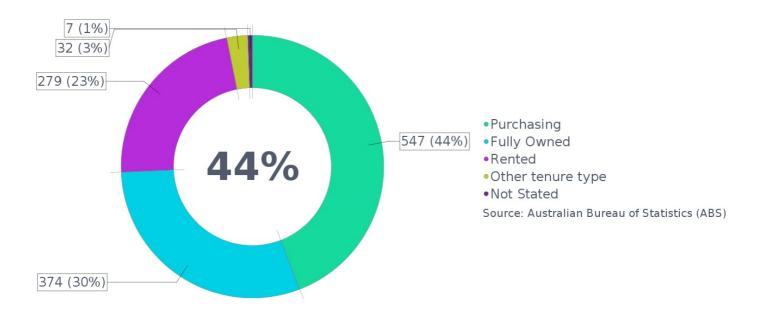
Prepared on 03/01/2023 by Auction Advantage. © Property Data Solutions Pty Ltd 2023 (pricefinder.com.au)



Dwelling Structure (2021)



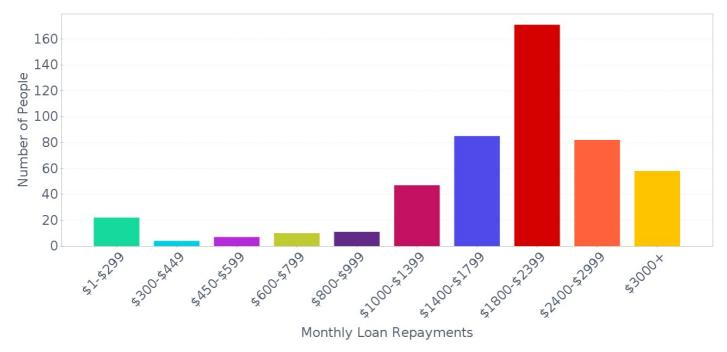
Home Ownership (2021)



Prepared on 03/01/2023 by Auction Advantage. © Property Data Solutions Pty Ltd 2023 (pricefinder.com.au)



Home Loan Repayments - Monthly (2021)



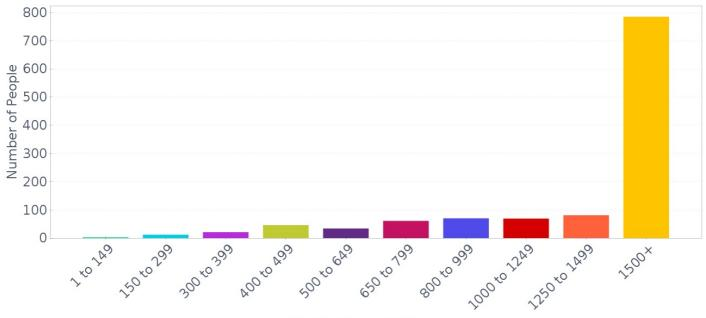
Rent Payments - Weekly (2021)



Prepared on 03/01/2023 by Auction Advantage. © Property Data Solutions Pty Ltd 2023 (pricefinder.com.au)



Household Income - Weekly (2021)

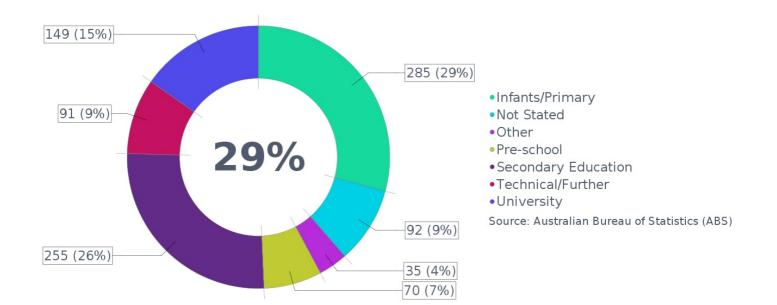


Weekly Household Income

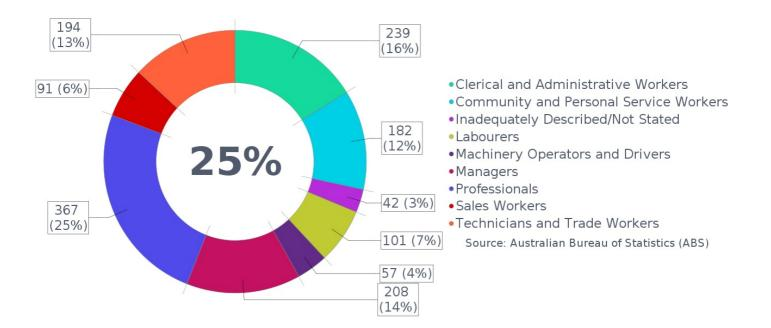
Prepared on 03/01/2023 by Auction Advantage. © Property Data Solutions Pty Ltd 2023 (pricefinder.com.au)



Non-School Qualification: Level of Education (2021)



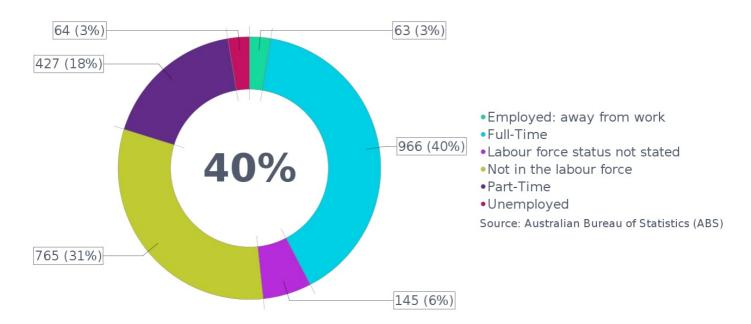
Occupation (2021)



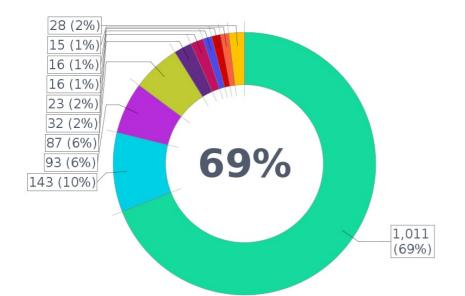
Prepared on 03/01/2023 by Auction Advantage. © Property Data Solutions Pty Ltd 2023 (pricefinder.com.au)



Employment (2021)



Method of Travel to Work (2021)



- •Car (driver)
- Did not go to work
- •Bus
- •Car (Pas.)
- Worked at home
- Motorbike/scooter
- Bicycle
- Walked only
- Other two
- Other Categories

Source: Australian Bureau of Statistics (ABS)

Prepared on 03/01/2023 by Auction Advantage. © Property Data Solutions Pty Ltd 2023 (pricefinder.com.au)