SUBURB FLYOVER REPORT

DOWNER (HOUSE) PREPARED BY: AUCTION ADVANTAGE, PH: 1300347655







DOWNER - Suburb Map



Prepared on 11/01/2023 by Auction Advantage. © Property Data Solutions Pty Ltd 2023 (pricefinder.com.au)

Auction Advantage 🔊

DOWNER - Sales Statistics (Houses)

Year	# Sales	Median	Growth	Low	High
2005	41	\$ 397,000	0.0 %	\$ 290,000	\$ 490,000
2006	67	\$ 400,000	0.8 %	\$ 325,000	\$ 615,000
2007	56	\$ 459,000	14.8 %	\$ 343,200	\$ 928,558
2008	43	\$ 460,000	0.2 %	\$ 72,961	\$ 685,000
2009	49	\$ 542,500	17.9 %	\$ 390,000	\$ 775,000
2010	41	\$ 615,000	13.4 %	\$ 130,000	\$ 788,000
2011	41	\$ 585,000	-4.9 %	\$ 285,000	\$ 925,000
2012	41	\$ 590,000	0.9 %	\$ 100,000	\$ 870,000
2013	54	\$ 595,000	0.8 %	\$ 7,000	\$ 907,000
2014	45	\$ 625,000	5.0 %	\$ 247,500	\$ 916,000
2015	67	\$ 673,500	7.8 %	\$ 300,000	\$ 960,000
2016	42	\$ 745,000	10.6 %	\$ 482,000	\$ 996,000
2017	46	\$ 865,000	16.1 %	\$ 432,000	\$ 1,413,000
2018	45	\$ 817,500	-5.5 %	\$ 90,000	\$ 1,500,000
2019	52	\$ 815,000	-0.3 %	\$ 165,000	\$ 967,500
2020	53	\$ 880,000	8.0 %	\$ 315,000	\$ 1,455,000
2021	56	\$ 1,252,500	42.3 %	\$ 500,025	\$ 2,010,000
2022	33	\$ 1,333,000	6.4 %	\$ 550,000	\$ 2,055,000
2023	0				

Median Sale Price \$1.33m

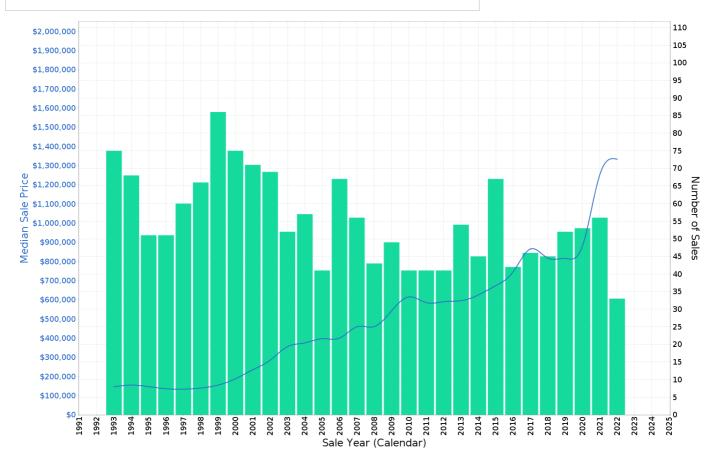
Based on 33 recorded House sales within the last 12 months (2022)

Based on a rolling 12 month period and may differ from calendar year statistics

Suburb Growth +6.4%

Current Median Price: \$1,333,000 Previous Median Price: \$1,252,500

Based on 89 recorded House sales compared over the last two rolling 12 month periods



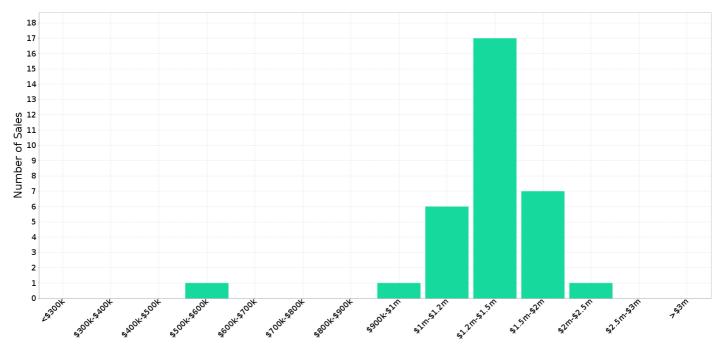
Prepared on 11/01/2023 by Auction Advantage. © Property Data Solutions Pty Ltd 2023 (pricefinder.com.au)



DOWNER - Peak Selling Periods (3 years)



DOWNER - Price Range Segments (12 months)

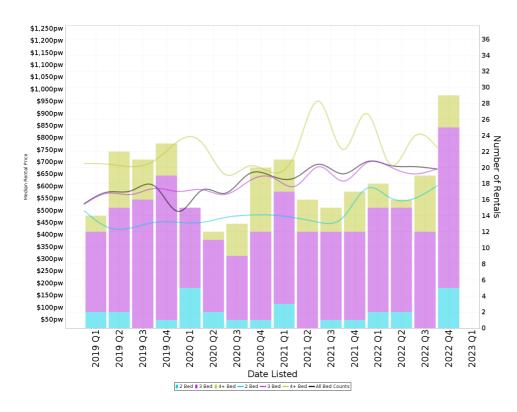


Price Range Segments

Prepared on 11/01/2023 by Auction Advantage. © Property Data Solutions Pty Ltd 2023 (pricefinder.com.au)



Median Weekly Rents (Houses)



Suburb Sale Price Growth



Current Median Price: \$1,333,000 Previous Median Price: \$1,252,500 Based on 89 registered House sales compared over the last two rolling 12 month periods.

Suburb Rental Yield



Current Median Price: \$1,333,000 Current Median Rent: \$580 Based on 80 registered House rentals compared over the last 12 months.

Median Weekly Rents (Units)

26 \$1,150pw 25 \$1,100pw 24 \$1,050pw 23 \$1,000pw 22 21 \$950pw 20 \$900pv 19 \$850pw 18 \$800pw 17 \$750pw 16 Umber 15 14 er \$700pv \$650pw 13 of Rentals 12 11 10 \$600pw \$550pw \$500pw \$450pw 9 \$400pw 8 \$350pv 7 \$300pw 6 \$250pw 5 \$200pw 4 \$150pw з \$100pw 2 \$50pw 1 \$0pv 0 2019 Q2 2020 Q1 2020 Q2 2020 Q3 2021 Q1 С9 2023 Q1 Q4 2022 Q1 2022 Q3 2022 Q4 2019 Q3 2019 Q4 2020 Q4 2021 Q2 2022 Q2 2019 Q1 2021 2021 Date Listed 1 Bed 2 Bed 3+ Bed - 1 Bed - 2 Bed - 3+ Bed - All Bed Counts

Suburb Sale Price Growth



Current Median Price: \$600,250 Previous Median Price: \$644,900 Based on 61 registered Unit sales compared over the last two rolling 12 month periods.

Suburb Rental Yield



Current Median Price: \$600,250 Current Median Rent: \$370 Based on 46 registered Unit rentals compared over the last 12 months.

Prepared on 11/01/2023 by Auction Advantage. © Property Data Solutions Pty Ltd 2023 (pricefinder.com.au)



DOWNER - Recently Sold Properties

Median Sale Price \$1.33m

Based on 33 recorded House sales within the last 12 months (2022)

Based on a rolling 12 month period and may differ from calendar year statistics

Suburb Growth

+6.4%

Current Median Price: \$1,333,000 Previous Median Price: \$1,252,500

Based on 89 recorded House sales compared over the last two rolling 12 month periods

Sold Properties **33**

Based on recorded House sales within the 12 months (2022)

Based on a rolling 12 month period and may differ from calendar year statistics



















Prepared on 11/01/2023 by Auction Advantage. © Property Data Solutions Pty Ltd 2023 (pricefinder.com.au)











w

\$2,055,000



Prepared on 11/01/2023 by Auction Advantage. © Property Data Solutions Pty Ltd 2023 (pricefinder.com.au)



DOWNER - Properties For Rent

Median Rental Price \$580 /w

Based on 80 recorded House rentals within the last 12 months (2022)

Based on a rolling 12 month period and may differ from calendar year statistics

Rental Yield

+2.3%

Current Median Price: \$1,333,000 Current Median Rent: \$580

Based on 33 recorded House sales and 80 House rentals compared over the last 12 months

Number of Rentals

Based on recorded House rentals within the last 12 months (2022)

Based on a rolling 12 month period and may differ from calendar year statistics



















Prepared on 11/01/2023 by Auction Advantage. © Property Data Solutions Pty Ltd 2023 (pricefinder.com.au)











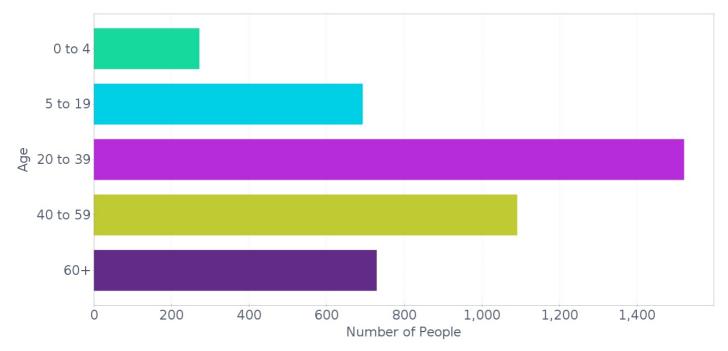




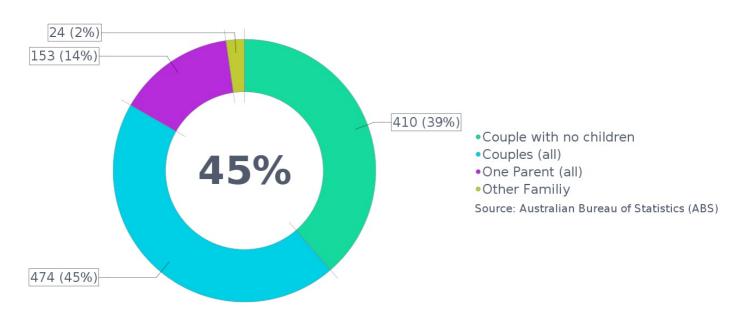
Prepared on 11/01/2023 by Auction Advantage. © Property Data Solutions Pty Ltd 2023 (pricefinder.com.au)



Age of Population (2021)



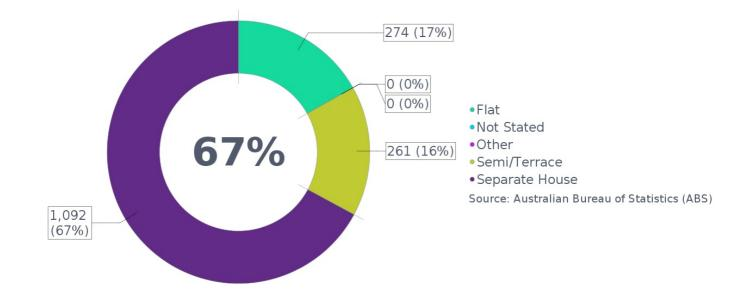
Family Composition (2021)



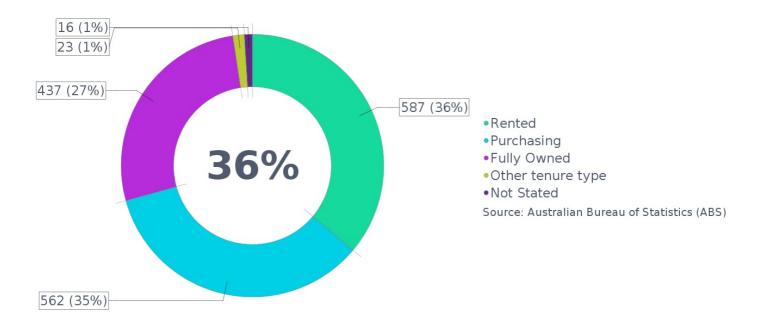
Prepared on 11/01/2023 by Auction Advantage. © Property Data Solutions Pty Ltd 2023 (pricefinder.com.au)



Dwelling Structure (2021)

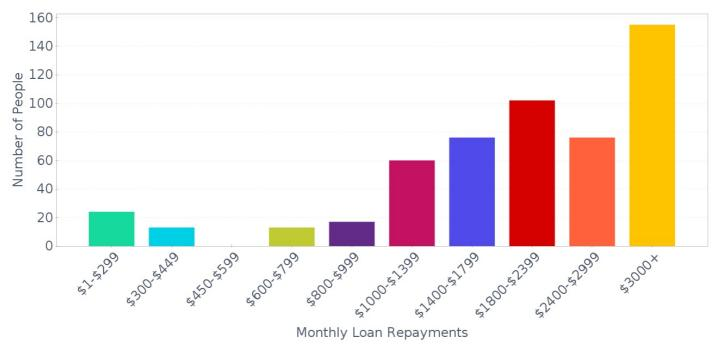


Home Ownership (2021)



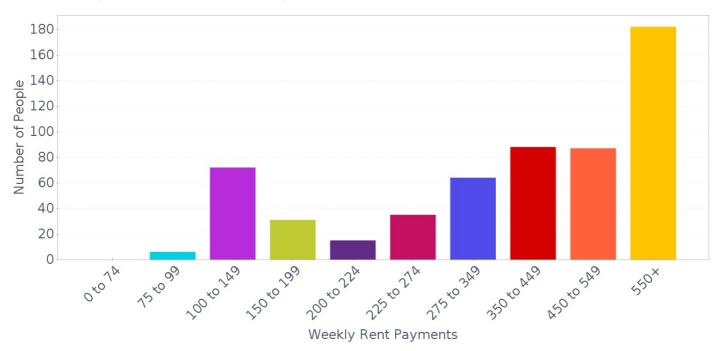
Prepared on 11/01/2023 by Auction Advantage. © Property Data Solutions Pty Ltd 2023 (pricefinder.com.au)





Home Loan Repayments - Monthly (2021)

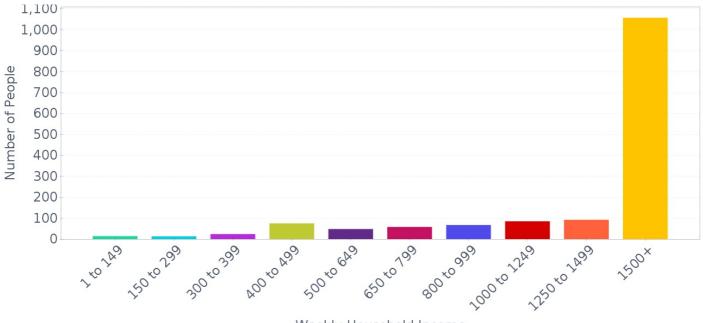
Rent Payments - Weekly (2021)



Prepared on 11/01/2023 by Auction Advantage. © Property Data Solutions Pty Ltd 2023 (pricefinder.com.au)



Household Income - Weekly (2021)

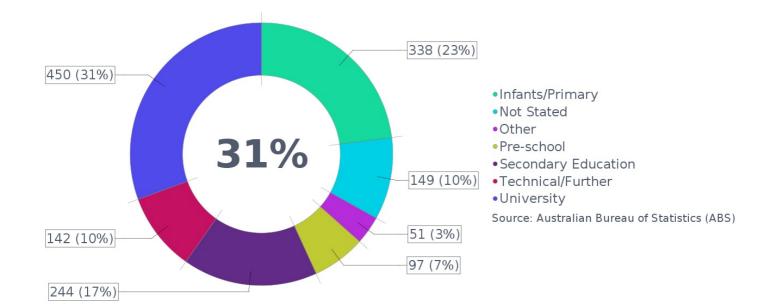


Weekly Household Income

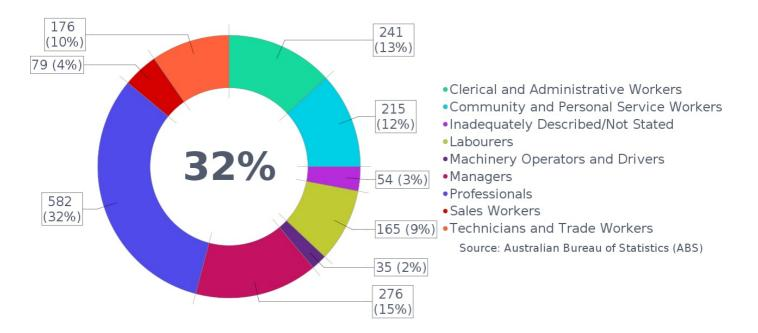
Prepared on 11/01/2023 by Auction Advantage. © Property Data Solutions Pty Ltd 2023 (pricefinder.com.au)



Non-School Qualification: Level of Education (2021)



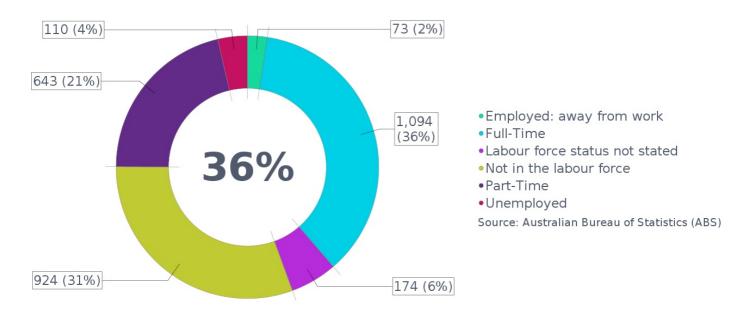
Occupation (2021)



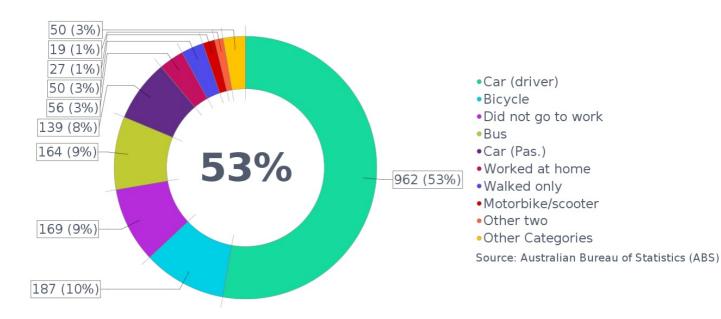
Prepared on 11/01/2023 by Auction Advantage. © Property Data Solutions Pty Ltd 2023 (pricefinder.com.au)



Employment (2021)



Method of Travel to Work (2021)



Prepared on 11/01/2023 by Auction Advantage. © Property Data Solutions Pty Ltd 2023 (pricefinder.com.au)