SUBURB FLYOVER REPORT

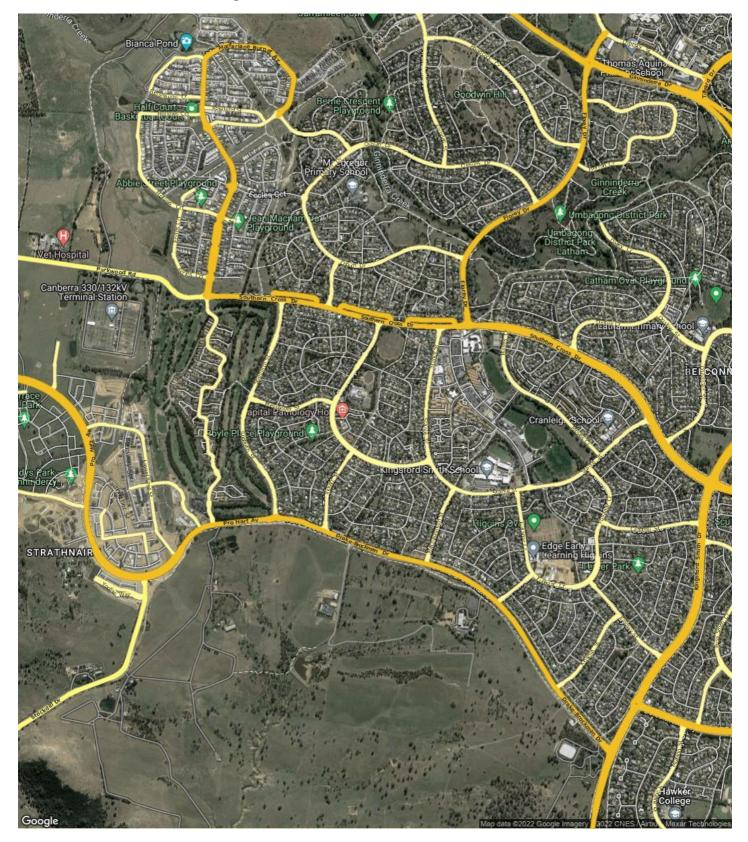
HOLT (HOUSE) PREPARED BY: AUCTION ADVANTAGE, PH: 1300347655







HOLT - Suburb Map



Prepared on 08/02/2023 by Auction Advantage. © Property Data Solutions Pty Ltd 2023 (pricefinder.com.au)

Auction Advantage 🔊

HOLT - Sales Statistics (Houses)

Year	# Sales	Median	Growth	Low	High
2005	65	\$ 286,000	0.0 %	\$ 120,000	\$ 405,000
2006	74	\$ 309,975	8.4 %	\$ 126,700	\$ 416,000
2007	73	\$ 356,000	14.8 %	\$ 137,500	\$ 500,000
2008	59	\$ 377,000	5.9 %	\$ 185,000	\$ 480,000
2009	73	\$ 385,000	2.1 %	\$ 130,000	\$ 531,000
2010	49	\$ 420,000	9.1 %	\$ 190,000	\$ 530,000
2011	43	\$ 415,000	-1.2 %	\$ 225,000	\$ 530,000
2012	40	\$ 420,000	1.2 %	\$ 310,000	\$ 620,000
2013	54	\$ 432,475	3.0 %	\$ 4,850	\$ 5,175,000
2014	63	\$ 440,000	1.7 %	\$ 180,000	\$ 535,000
2015	51	\$ 446,000	1.4 %	\$ 260,000	\$ 618,000
2016	58	\$ 471,000	5.6 %	\$ 4,000	\$ 742,000
2017	51	\$ 515,000	9.3 %	\$ 365,001	\$ 640,000
2018	65	\$ 545,000	5.8 %	\$ 55,000	\$ 785,000
2019	76	\$ 537,500	-1.4 %	\$ 271,000	\$ 685,000
2020	83	\$ 606,660	12.9 %	\$ 83,450	\$ 895,000
2021	89	\$ 755,000	24.5 %	\$ 300,000	\$ 1,550,500
2022	51	\$ 840,000	11.3 %	\$ 425,000	\$ 1,553,333
2023	0				

Median Sale Price \$840k

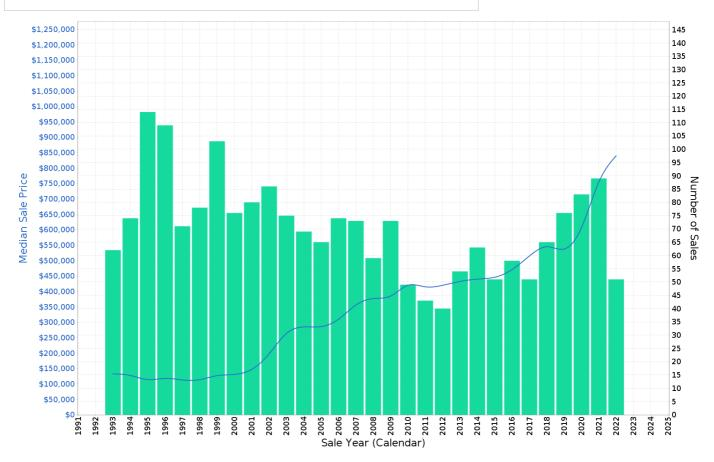
Based on 51 recorded House sales within the last 12 months (2022)

Based on a rolling 12 month period and may differ from calendar year statistics

Suburb Growth +11.3%

Current Median Price: \$840,000 Previous Median Price: \$755,000

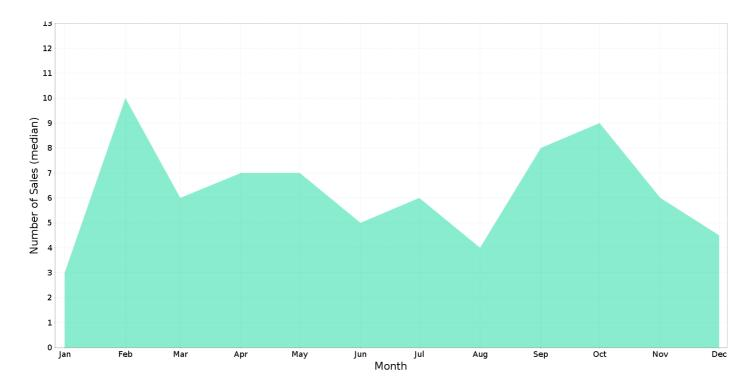
Based on 140 recorded House sales compared over the last two rolling 12 month periods



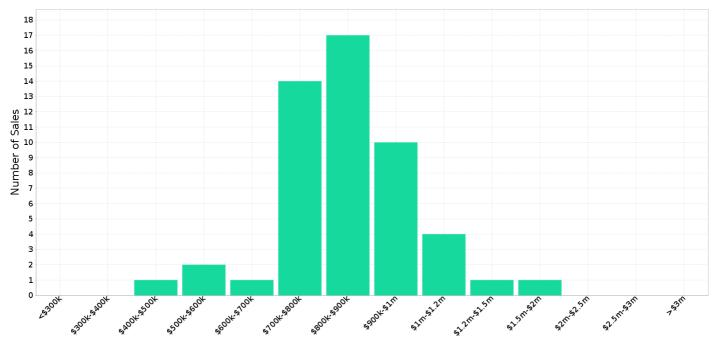
Prepared on 08/02/2023 by Auction Advantage. © Property Data Solutions Pty Ltd 2023 (pricefinder.com.au)



HOLT - Peak Selling Periods (3 years)



HOLT - Price Range Segments (12 months)

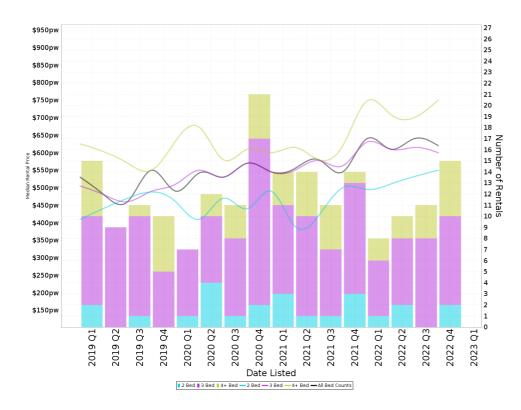


Price Range Segments

Prepared on 08/02/2023 by Auction Advantage. © Property Data Solutions Pty Ltd 2023 (pricefinder.com.au)



Median Weekly Rents (Houses)



Suburb Sale Price Growth



Current Median Price: \$840,000 Previous Median Price: \$755,000 Based on 140 registered House sales compared over the last two rolling 12 month periods.

Suburb Rental Yield

+3.1%

Current Median Price: \$840,000 Current Median Rent: \$500 Based on 45 registered House rentals compared over the last 12 months.

Median Weekly Rents (Units)

23 \$800pw 22 21 \$750pw 20 \$700pw 19 18 \$650pw 17 \$600pw 16 15 15 Number 13 Der \$550pw ្ទី \$500pw 12 \$450pw of Rentals 11 [₽] \$400pw 10 9 \$350pw 8 \$300pw 7 6 \$250pw 5 4 \$200pw 3 \$150pw 2 1 \$100pw 0 2020 Q4 2021 Q1 Q4 2022 Q3 2019 Q2 2020 Q2 2020 Q3 2021 Q2 2021 Q3 2022 Q4 2019 Q3 2019 Q4 2022 Q2 2023 Q1 2020 Q1 2022 Q1 2019 Q1 2021 Date Listed 1 Bed 2 Bed 3+ Bed - 1 Bed - 2 Bed - 3+ Bed - All Bed Counts

Suburb Sale Price Growth



Current Median Price: \$562,500 Previous Median Price: \$578,000 Based on 142 registered Unit sales compared over the last two rolling 12 month periods.

Suburb Rental Yield



Current Median Price: \$562,500 Current Median Rent: \$400 Based on 51 registered Unit rentals compared over the last 12 months.

Prepared on 08/02/2023 by Auction Advantage. © Property Data Solutions Pty Ltd 2023 (pricefinder.com.au)



HOLT - Recently Sold Properties

Median Sale Price \$840k

Based on 51 recorded House sales within the last 12 months (2022)

Based on a rolling 12 month period and may differ from calendar year statistics

Suburb Growth

+11.3%

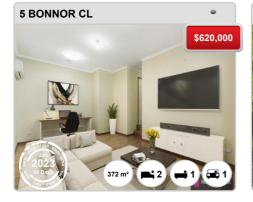
Current Median Price: \$840,000 Previous Median Price: \$755,000

Based on 140 recorded House sales compared over the last two rolling 12 month periods

Sold Properties **51**

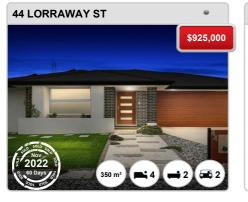
Based on recorded House sales within the 12 months (2022)

Based on a rolling 12 month period and may differ from calendar year statistics









16 TRUMPER ST







a

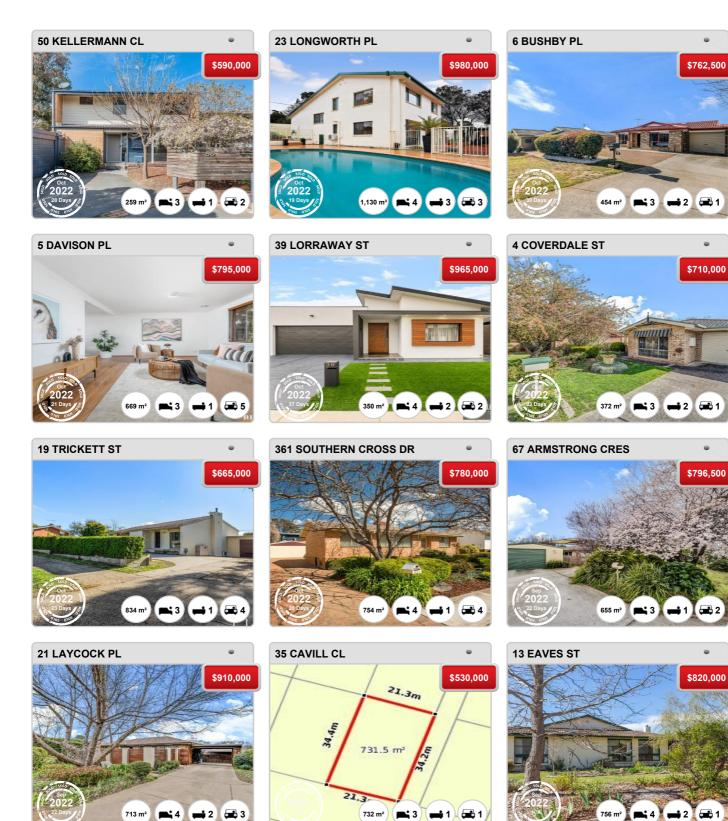
12 LONGWORTH PL



Prepared on 08/02/2023 by Auction Advantage. © Property Data Solutions Pty Ltd 2023 (pricefinder.com.au)

\$750.000





w

a 1

÷.

🛋 1

w

2

÷

🛋 1

Prepared on 08/02/2023 by Auction Advantage. © Property Data Solutions Pty Ltd 2023 (pricefinder.com.au)



HOLT - Properties For Rent

Median Rental Price \$500 /w

Based on 45 recorded House rentals within the last 12 months (2022)

Based on a rolling 12 month period and may differ from calendar year statistics

Rental Yield

+3.1%

Current Median Price: \$840,000 Current Median Rent: \$500

Based on 51 recorded House sales and 45 House rentals compared over the last 12 months

Number of Rentals

45

Based on recorded House rentals within the last 12 months (2022)

Based on a rolling 12 month period and may differ from calendar year statistics









Prepared on 08/02/2023 by Auction Advantage. © Property Data Solutions Pty Ltd 2023 (pricefinder.com.au)