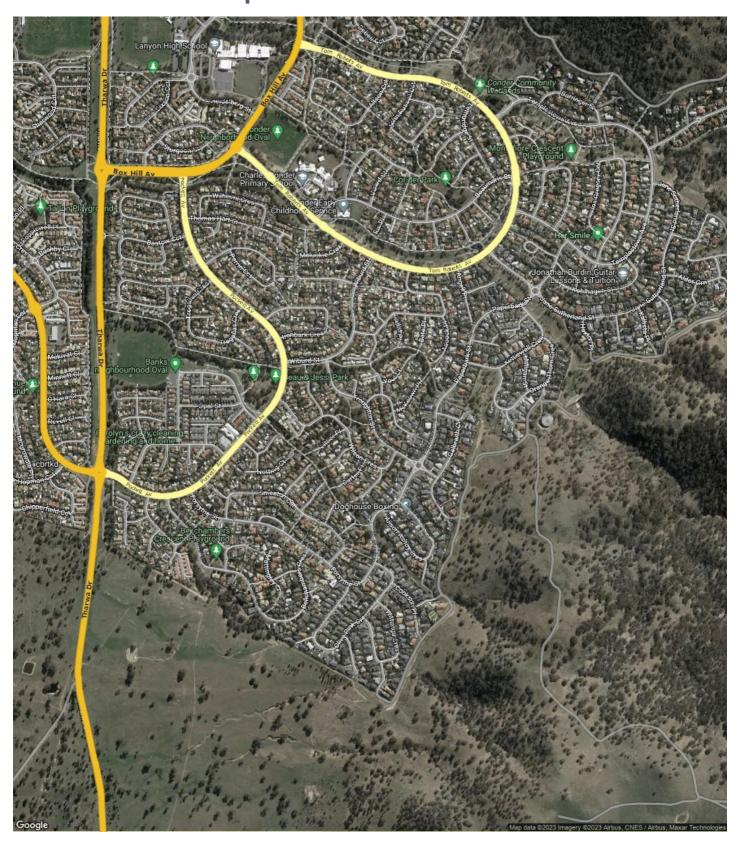






BANKS - Suburb Map



Prepared on 12/04/2023 by Auction Advantage. © Property Data Solutions Pty Ltd 2023 (pricefinder.com.au)



BANKS - Sales Statistics (Houses)

Year	# Sales	Median	Growth	Low	High
2005	129	\$ 365,000	0.0 %	\$ 140,000	\$ 670,000
2006	101	\$ 421,000	15.3 %	\$ 189,950	\$ 709,000
2007	96	\$ 440,000	4.5 %	\$ 100,000	\$ 745,600
2008	69	\$ 445,000	1.1 %	\$ 115,000	\$ 720,000
2009	71	\$ 425,000	-4.5 %	\$ 169,000	\$ 800,000
2010	50	\$ 462,500	8.8 %	\$ 200,000	\$ 805,000
2011	43	\$ 455,000	-1.6 %	\$ 355,000	\$ 895,000
2012	47	\$ 465,000	2.2 %	\$ 183,333	\$ 821,000
2013	50	\$ 519,500	11.7 %	\$ 73,000	\$ 970,000
2014	50	\$ 485,250	-6.6 %	\$ 168,500	\$ 920,000
2015	53	\$ 514,000	5.9 %	\$ 42,856	\$ 1,050,000
2016	47	\$ 525,000	2.1 %	\$ 200,000	\$ 855,000
2017	53	\$ 600,000	14.3 %	\$ 147,000	\$ 970,000
2018	43	\$ 545,000	-9.2 %	\$ 90,000	\$ 875,000
2019	46	\$ 540,500	-0.8 %	\$ 110,000	\$ 1,130,000
2020	74	\$ 654,750	21.1 %	\$ 86,000	\$ 1,210,000
2021	54	\$ 769,000	17.4 %	\$ 415,000	\$ 1,470,000
2022	45	\$ 855,000	11.2 %	\$ 437,500	\$ 1,550,000
2023	1	\$ 970,000	13.5 %	\$ 970,000	\$ 970,000

Median Sale Price \$855k

Based on 36 recorded House sales within the last 12 months (Apr '22 - Mar '23)

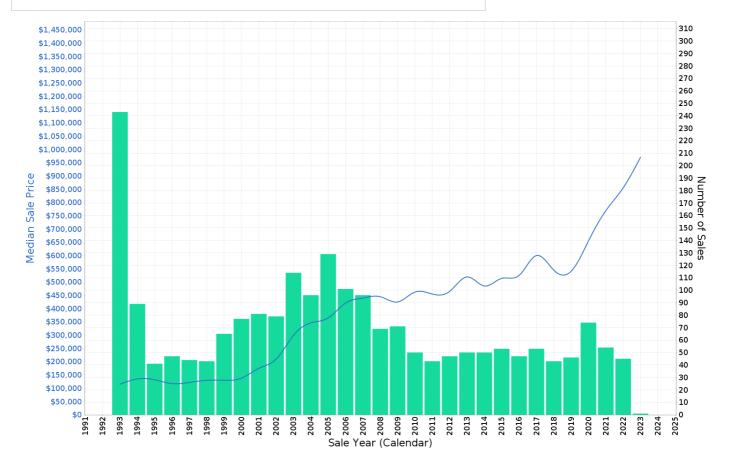
Based on a rolling 12 month period and may differ from calendar year statistics

Suburb Growth

+6.9%

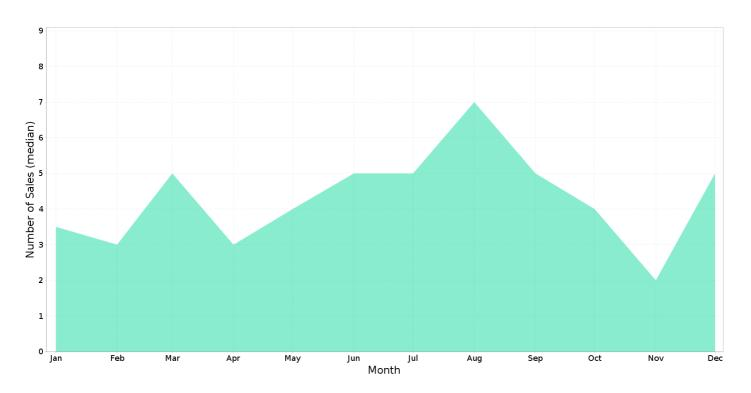
Current Median Price: \$855,000 Previous Median Price: \$800,000

Based on 87 recorded House sales compared over the last two rolling 12 month periods

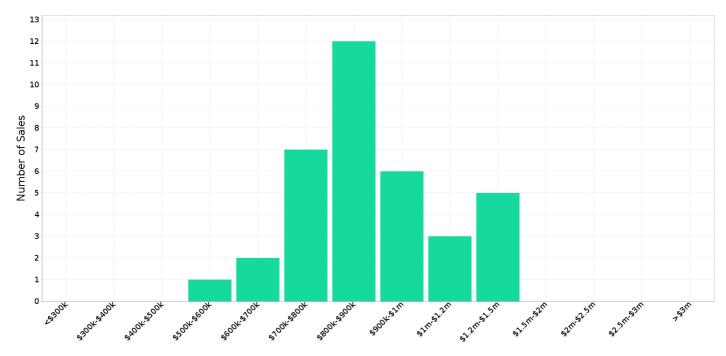




BANKS - Peak Selling Periods (3 years)



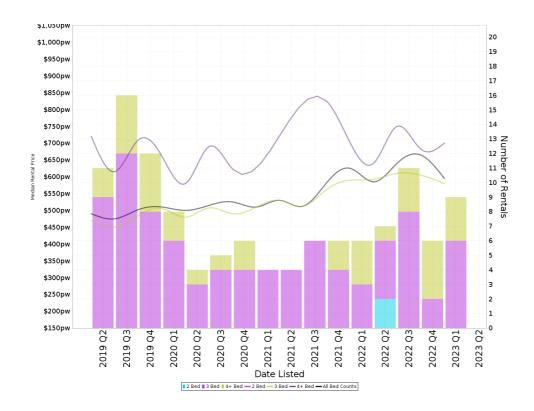
BANKS - Price Range Segments (12 months)



Price Range Segments



Median Weekly Rents (Houses)



Suburb Sale Price Growth

+6.9%

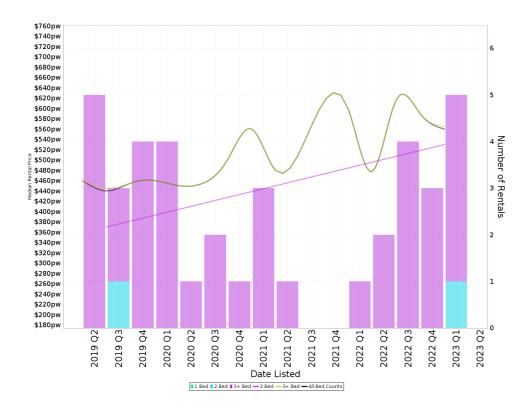
Current Median Price: \$855,000 Previous Median Price: \$800,000 Based on 87 registered House sales compared over the last two rolling 12 month periods.

Suburb Rental Yield

+3.7%

Current Median Price: \$855,000 Current Median Rent: \$610 Based on 33 registered House rentals compared over the last 12 months.

Median Weekly Rents (Units)



Suburb Sale Price Growth

+3.8%

Current Median Price: \$685,000 Previous Median Price: \$660,000 Based on 85 registered Unit sales compared over the last two rolling 12 month periods.

Suburb Rental Yield

+4.4%

Current Median Price: \$685,000 Current Median Rent: \$575

Based on 14 registered Unit rentals compared over the last 12 months.

Prepared on 12/04/2023 by Auction Advantage. © Property Data Solutions Pty Ltd 2023 (pricefinder.com.au)



BANKS - Recently Sold Properties

Median Sale Price

\$855k

Based on 36 recorded House sales within the last 12 months (Apr '22 - Mar '23)

Based on a rolling 12 month period and may differ from calendar year statistics

Suburb Growth

+6.9%

Current Median Price: \$855,000 Previous Median Price: \$800,000

Based on 87 recorded House sales compared over the last two rolling 12 month periods

Sold Properties

36

Based on recorded House sales within the 12 months (Apr '22 - Mar '23)

Based on a rolling 12 month period and may differ from calendar year statistics

















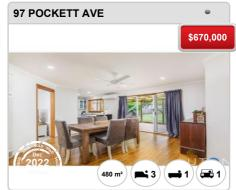


Prepared on 12/04/2023 by Auction Advantage. © Property Data Solutions Pty Ltd 2023 (pricefinder.com.au)





















BANKS - Properties For Rent

Median Rental Price

\$610 /w

Based on 33 recorded House rentals within the last 12 months (Apr '22 - Mar '23)

Based on a rolling 12 month period and may differ from calendar year statistics

Rental Yield

+3.7%

Current Median Price: \$855,000 Current Median Rent: \$610

Based on 36 recorded House sales and 33 House rentals compared over the last 12 months

Number of Rentals

33

Based on recorded House rentals within the last 12 months (Apr '22 - Mar '23)

Based on a rolling 12 month period and may differ from calendar year statistics







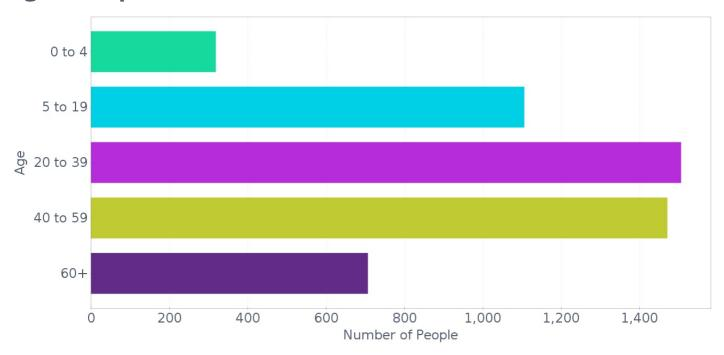




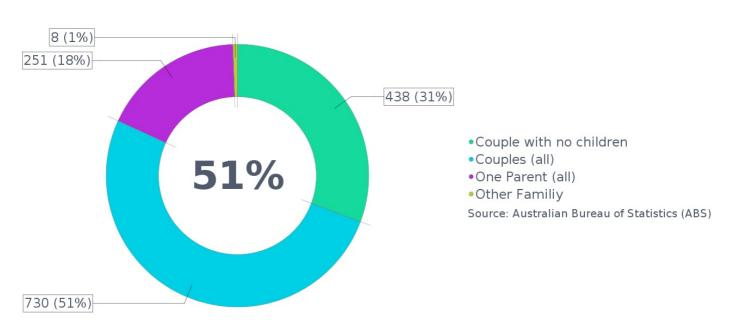




Age of Population (2021)

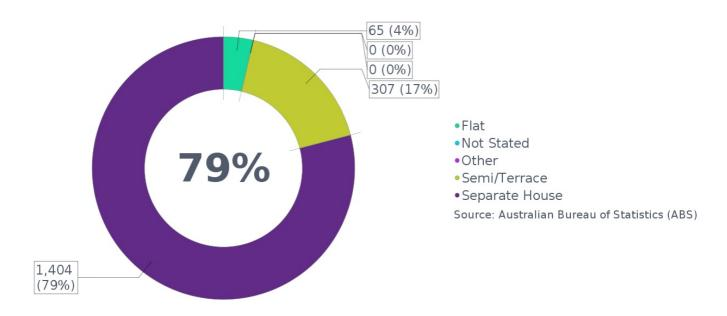


Family Composition (2021)

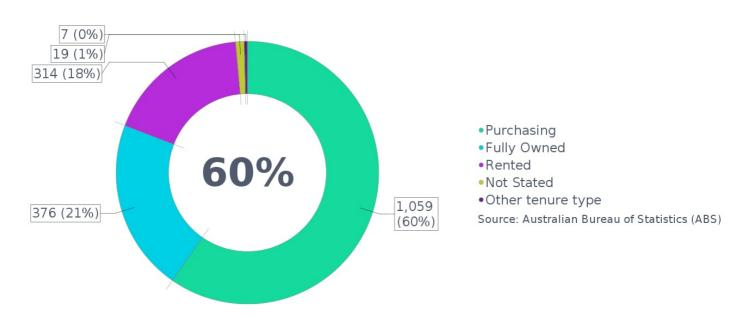




Dwelling Structure (2021)

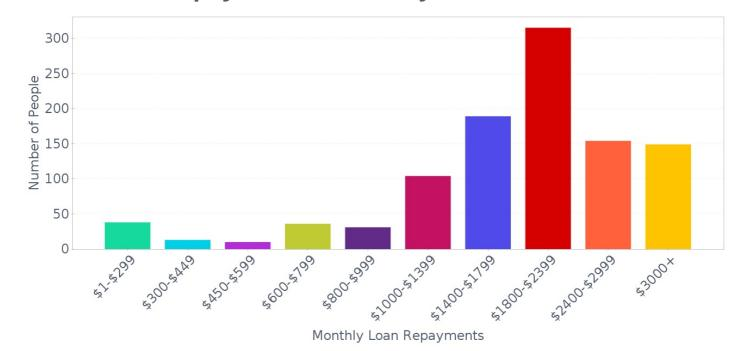


Home Ownership (2021)

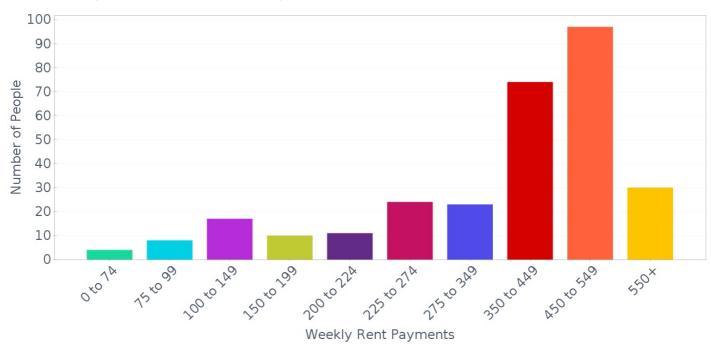




Home Loan Repayments - Monthly (2021)

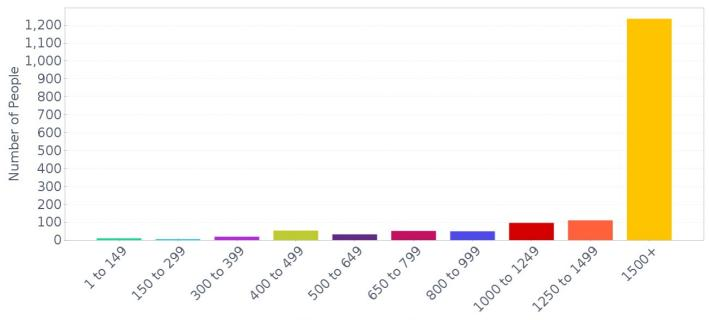


Rent Payments - Weekly (2021)



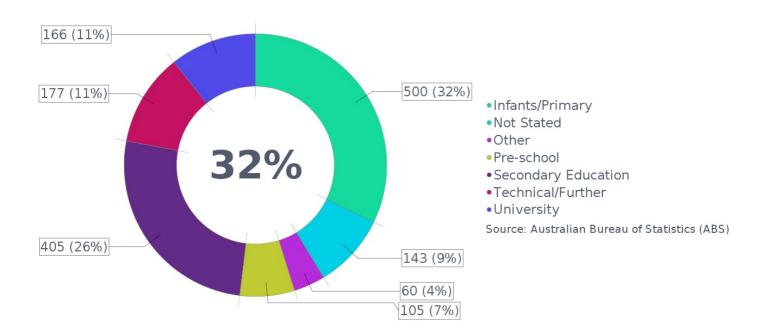


Household Income - Weekly (2021)

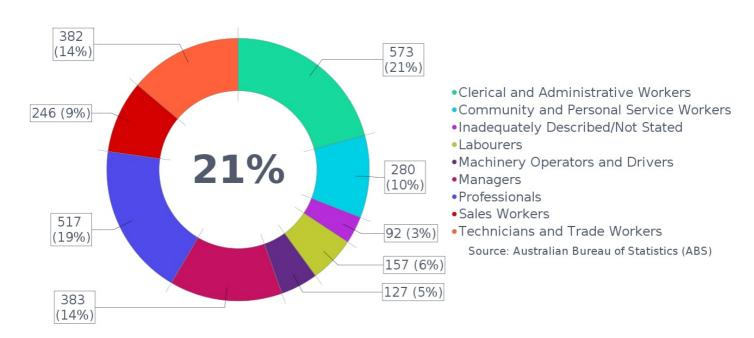




Non-School Qualification: Level of Education (2021)

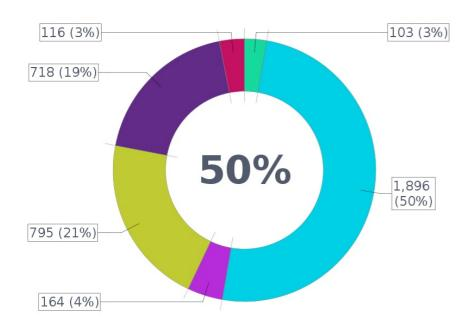


Occupation (2021)





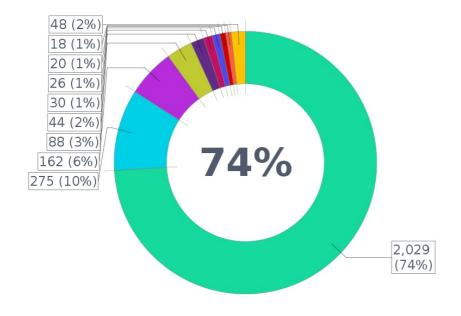
Employment (2021)



- •Employed: away from work
- Full-Time
- · Labour force status not stated
- Not in the labour force
- Part-Time
- Unemployed

Source: Australian Bureau of Statistics (ABS)

Method of Travel to Work (2021)



- •Car (driver)
- · Did not go to work
- •Car (Pas.)
- Bus
- Worked at home
- Motorbike/scooter
- Not Stated
- Truck
- Walked only
- Other Categories

Source: Australian Bureau of Statistics (ABS)