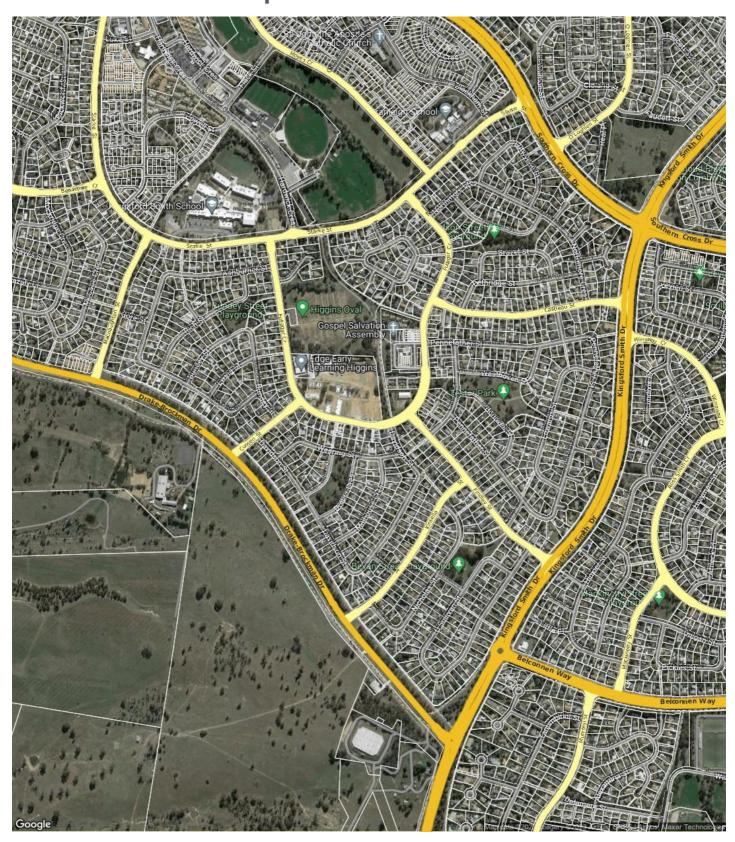






HIGGINS - Suburb Map



Prepared on 23/05/2023 by Auction Advantage. © Property Data Solutions Pty Ltd 2023 (pricefinder.com.au)



HIGGINS - Sales Statistics (Houses)

Year	# Sales	Median	Growth	Low	High
2005	50	\$ 302,000	0.0 %	\$ 100,000	\$ 410,000
2006	55	\$ 315,000	4.3 %	\$ 210,000	\$ 400,000
2007	64	\$ 365,000	15.9 %	\$ 60,000	\$ 445,000
2008	58	\$ 370,000	1.4 %	\$ 120,000	\$ 505,000
2009	51	\$ 399,950	8.1 %	\$ 260,000	\$ 594,999
2010	32	\$ 431,375	7.9 %	\$ 156,660	\$ 546,250
2011	39	\$ 425,000	-1.5 %	\$ 230,000	\$ 540,000
2012	40	\$ 435,000	2.4 %	\$ 202,500	\$ 610,000
2013	60	\$ 448,250	3.0 %	\$ 345,000	\$ 657,000
2014	33	\$ 430,000	-4.1 %	\$ 114,000	\$ 565,000
2015	32	\$ 452,250	5.2 %	\$ 373,000	\$ 795,000
2016	39	\$ 492,000	8.8 %	\$ 344,000	\$ 680,000
2017	40	\$ 550,000	11.8 %	\$ 62,542	\$ 781,000
2018	62	\$ 552,500	0.5 %	\$ 270,000	\$ 815,000
2019	45	\$ 576,000	4.3 %	\$ 300,000	\$ 822,000
2020	65	\$ 620,000	7.6 %	\$ 250,000	\$ 805,000
2021	59	\$ 830,000	33.9 %	\$ 10,010	\$ 1,245,000
2022	44	\$ 855,000	3.0 %	\$ 80,000	\$ 1,300,000
2023	9	\$ 775,000	-9.4 %	\$ 400,000	\$ 900,000

Median Sale Price \$830k

Based on 45 recorded House sales within the last 12 months (Apr '22 - Mar '23)

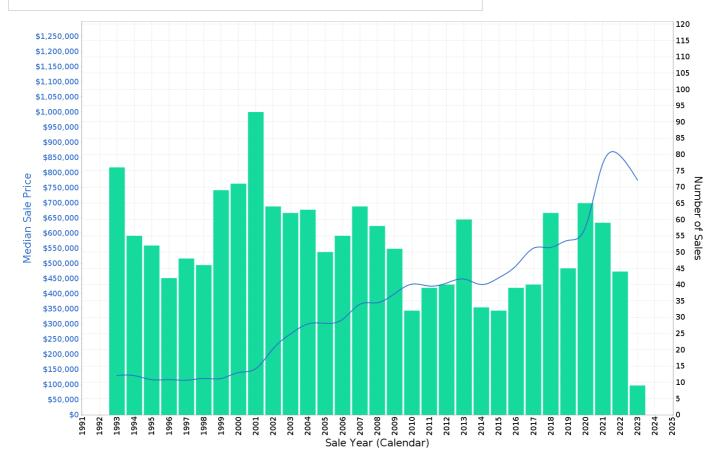
Based on a rolling 12 month period and may differ from calendar year statistics

Suburb Growth

-2.4%

Current Median Price: \$830,000 Previous Median Price: \$850,000

Based on 100 recorded House sales compared over the last two rolling 12 month periods

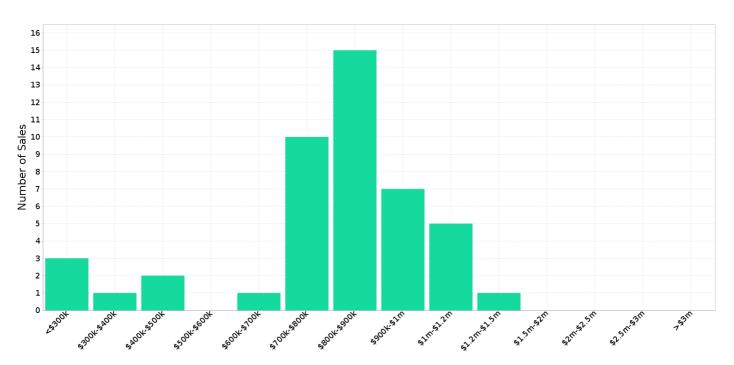




HIGGINS - Peak Selling Periods (3 years)



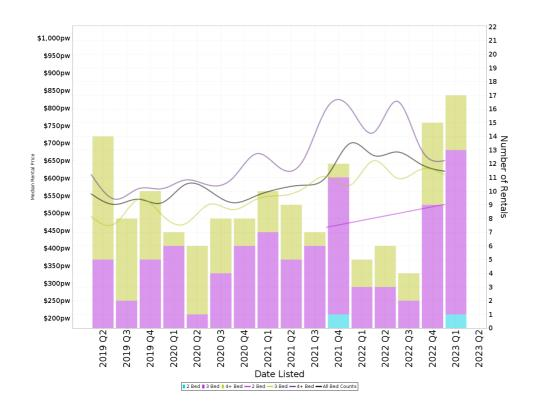
HIGGINS - Price Range Segments (12 months)



Price Range Segments



Median Weekly Rents (Houses)



Suburb Sale Price Growth

-2.4%

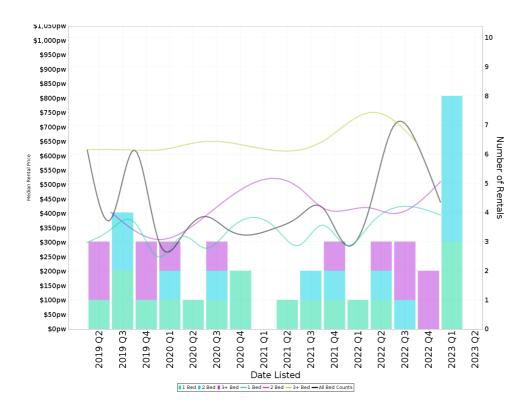
Current Median Price: \$830,000 Previous Median Price: \$850,000 Based on 100 registered House sales compared over the last two rolling 12 month periods.

Suburb Rental Yield

+3.9%

Current Median Price: \$830,000 Current Median Rent: \$628 Based on 42 registered House rentals compared over the last 12 months.

Median Weekly Rents (Units)



Suburb Sale Price Growth

+3.3%

Current Median Price: \$820,000 Previous Median Price: \$794,000 Based on 13 registered Unit sales compared over the last two rolling 12 month periods.

Suburb Rental Yield

+3.1%

Current Median Price: \$820,000 Current Median Rent: \$495

Based on 16 registered Unit rentals compared over the last 12 months.

Prepared on 23/05/2023 by Auction Advantage. © Property Data Solutions Pty Ltd 2023 (pricefinder.com.au)



HIGGINS - Recently Sold Properties

Median Sale Price

\$830k

Based on 45 recorded House sales within the last 12 months (Apr '22 - Mar '23)

Based on a rolling 12 month period and may differ from calendar year statistics

Suburb Growth

-2.4%

Current Median Price: \$830,000 Previous Median Price: \$850,000

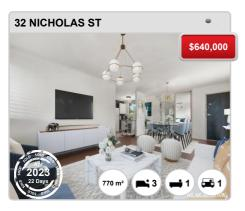
Based on 100 recorded House sales compared over the last two rolling 12 month periods

Sold Properties

45

Based on recorded House sales within the 12 months (Apr '22 - Mar '23)

Based on a rolling 12 month period and may differ from calendar year statistics



















Prepared on 23/05/2023 by Auction Advantage. © Property Data Solutions Pty Ltd 2023 (pricefinder.com.au)

















HIGGINS - Properties For Rent

Median Rental Price

\$628 /w

Based on 42 recorded House rentals within the last 12 months (Apr '22 - Mar '23)

Based on a rolling 12 month period and may differ from calendar year statistics

Rental Yield

+3.9%

Current Median Price: \$830,000 Current Median Rent: \$628

Based on 45 recorded House sales and 42 House rentals compared over the last 12 months

Number of Rentals

42

Based on recorded House rentals within the last 12 months (Apr '22 - Mar '23)

Based on a rolling 12 month period and may differ from calendar year statistics



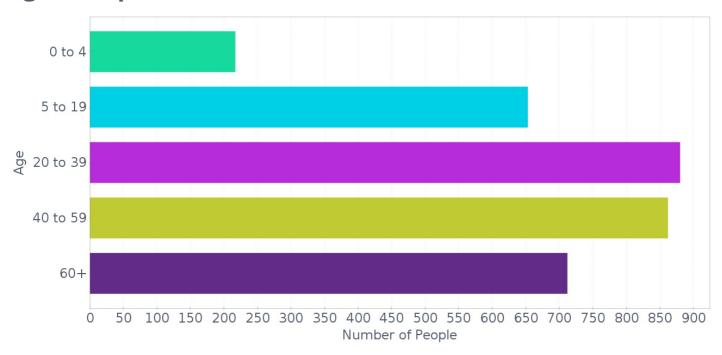




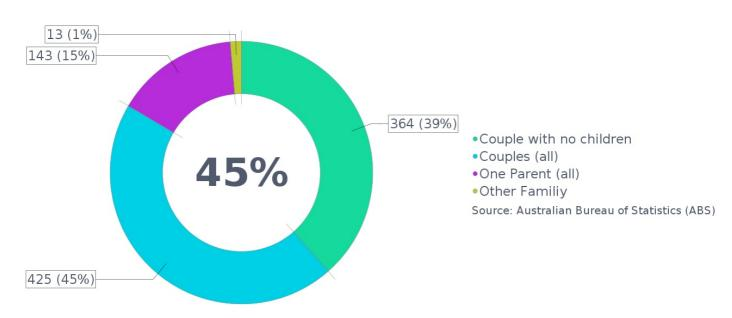




Age of Population (2021)

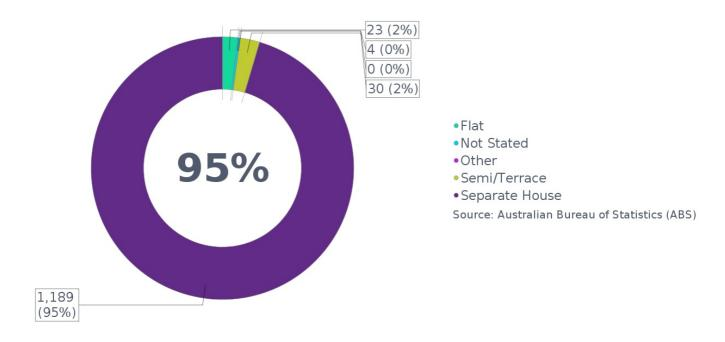


Family Composition (2021)

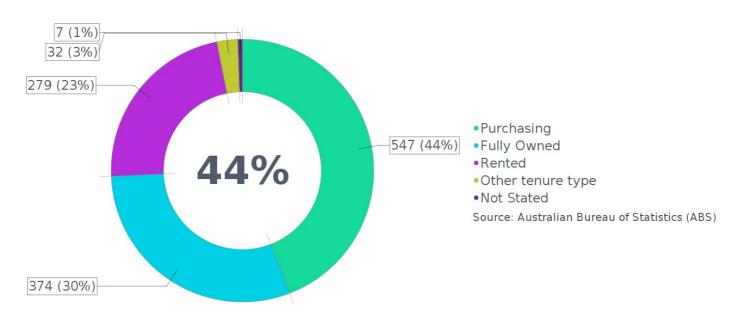




Dwelling Structure (2021)

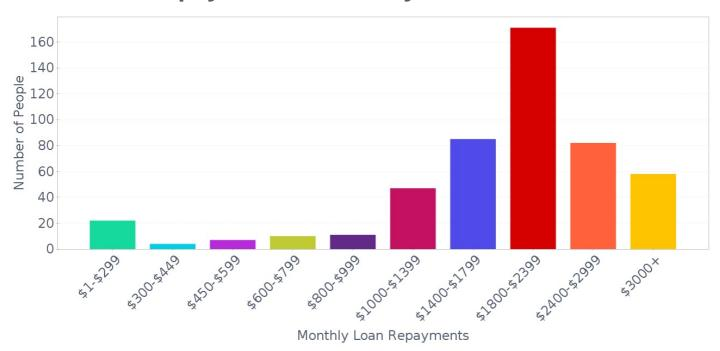


Home Ownership (2021)

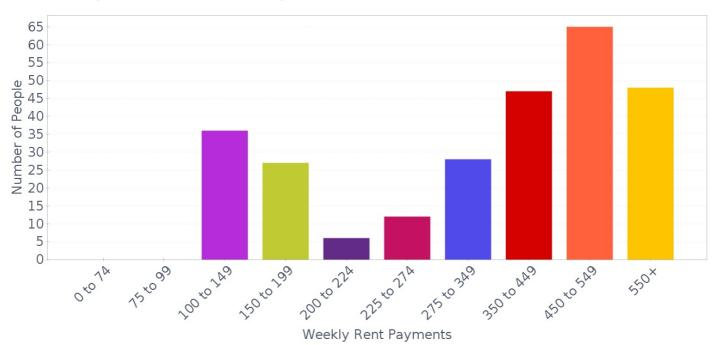




Home Loan Repayments - Monthly (2021)

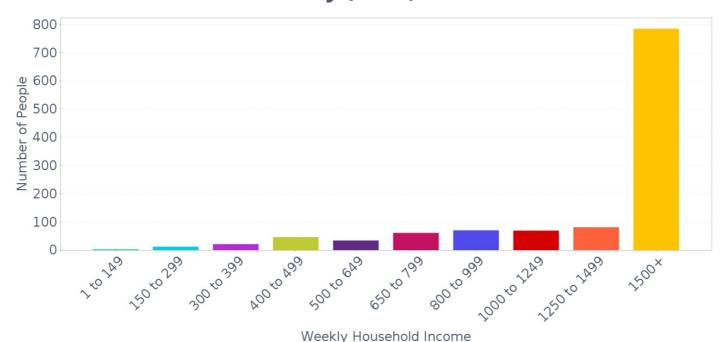


Rent Payments - Weekly (2021)



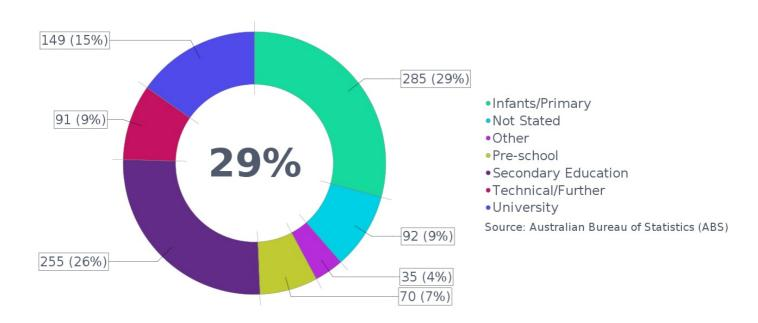


Household Income - Weekly (2021)

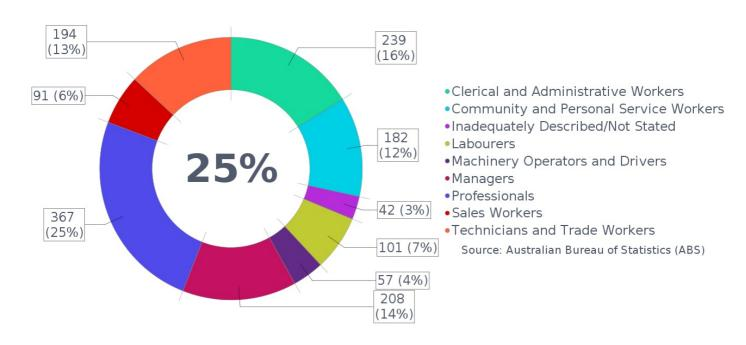




Non-School Qualification: Level of Education (2021)

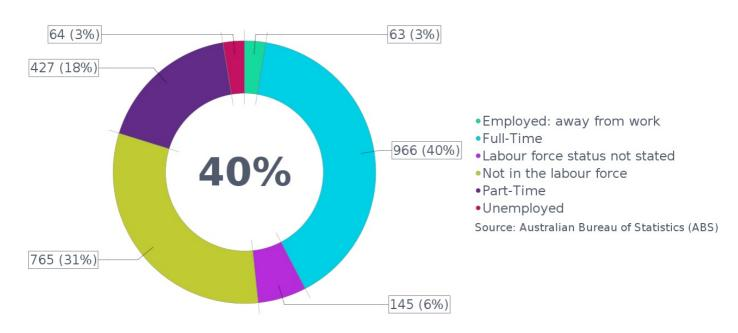


Occupation (2021)





Employment (2021)



Method of Travel to Work (2021)

