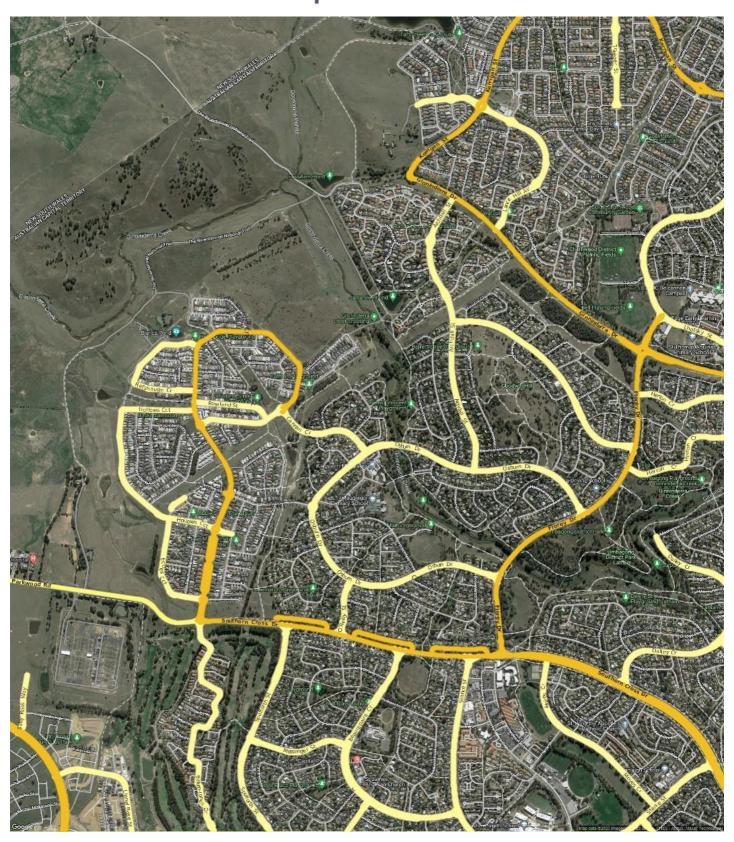






MACGREGOR - Suburb Map



Prepared on 21/06/2023 by Auction Advantage. © Property Data Solutions Pty Ltd 2023 (pricefinder.com.au)



MACGREGOR - Sales Statistics (Houses)

Year	# Sales	Median	Growth	Low	High
2005	57	\$ 305,000	0.0 %	\$ 220,000	\$ 489,000
2006	66	\$ 334,500	9.7 %	\$ 140,000	\$ 521,000
2007	146	\$ 302,250	-9.6 %	\$ 130,000	\$ 501,000
2008	121	\$ 337,900	11.8 %	\$ 68,000	\$ 520,500
2009	403	\$ 360,000	6.5 %	\$ 120,000	\$ 562,000
2010	160	\$ 381,000	5.8 %	\$ 200,000	\$ 660,000
2011	205	\$ 404,500	6.2 %	\$ 190,000	\$ 630,000
2012	160	\$ 415,000	2.6 %	\$ 220,000	\$ 630,000
2013	131	\$ 435,000	4.8 %	\$ 25,000	\$ 625,000
2014	115	\$ 437,000	0.5 %	\$ 327,500	\$ 708,000
2015	134	\$ 455,150	4.2 %	\$ 93,750	\$ 870,000
2016	121	\$ 455,000	-0.0 %	\$ 360,000	\$ 730,000
2017	137	\$ 485,000	6.6 %	\$ 50,000	\$ 820,000
2018	139	\$ 515,000	6.2 %	\$ 240,000	\$ 815,000
2019	111	\$ 545,000	5.8 %	\$ 4,600	\$ 2,973,621
2020	125	\$ 586,000	7.5 %	\$ 320,000	\$ 1,286,000
2021	148	\$ 757,500	29.3 %	\$ 30,000	\$ 1,260,000
2022	130	\$ 805,500	6.3 %	\$ 300,002	\$ 1,450,000
2023	27	\$ 830,000	3.0 %	\$ 670,000	\$ 1,030,000

Median Sale Price \$800k

Based on 128 recorded House sales within the last 12 months (Apr '22 - Mar '23)

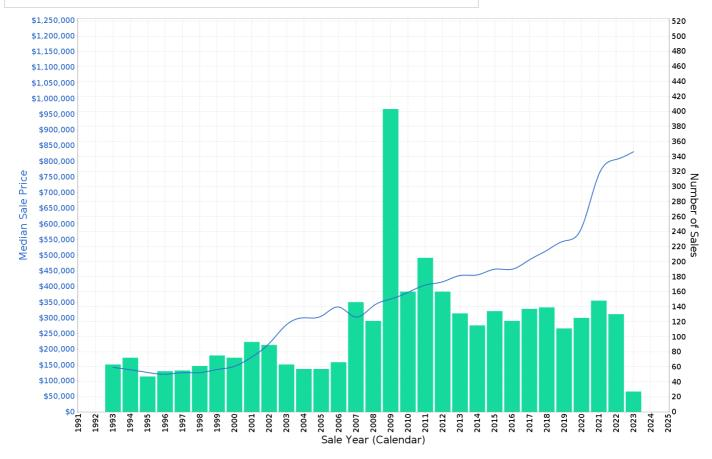
Based on a rolling 12 month period and may differ from calendar year statistics

Suburb Growth

+1.3%

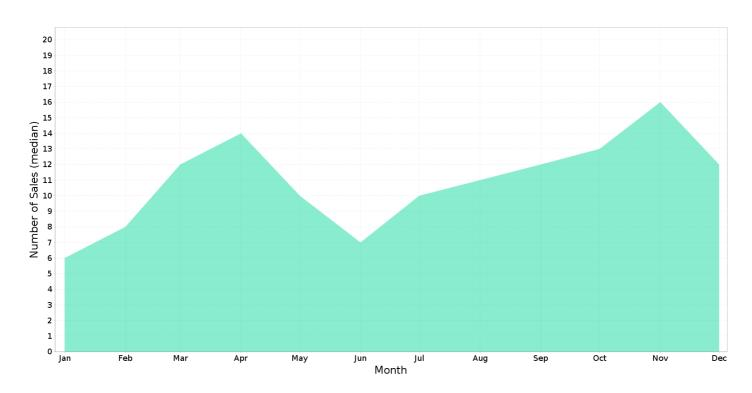
Current Median Price: \$800,000 Previous Median Price: \$790,000

Based on 270 recorded House sales compared over the last two rolling 12 month periods

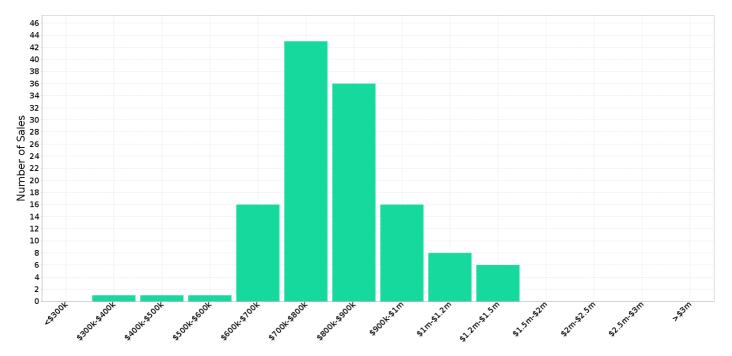




MACGREGOR - Peak Selling Periods (3 years)



MACGREGOR - Price Range Segments (12 months)



Price Range Segments



Median Weekly Rents (Houses)



Suburb Sale Price Growth

+1.3%

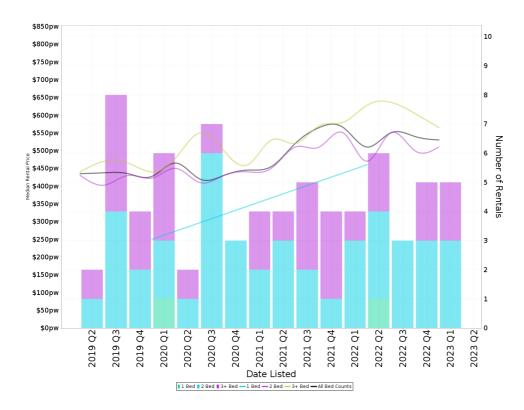
Current Median Price: \$800,000 Previous Median Price: \$790,000 Based on 270 registered House sales compared over the last two rolling 12 month periods.

Suburb Rental Yield

+4.1%

Current Median Price: \$800,000 Current Median Rent: \$630 Based on 94 registered House rentals compared over the last 12 months.

Median Weekly Rents (Units)



Suburb Sale Price Growth

+7.3%

Current Median Price: \$590,000 Previous Median Price: \$550,000 Based on 32 registered Unit sales compared over the last two rolling 12 month periods.

Suburb Rental Yield

+4.8%

Current Median Price: \$590,000
Current Median Rent: \$540
Based on 19 registered Unit rentals compared over

Prepared on 21/06/2023 by Auction Advantage. © Property Data Solutions Pty Ltd 2023 (pricefinder.com.au)



MACGREGOR - Recently Sold Properties

Median Sale Price

\$800k

Based on 128 recorded House sales within the last 12 months (Apr '22 - Mar '23)

Based on a rolling 12 month period and may differ from calendar year statistics

Suburb Growth

+1.3%

Current Median Price: \$800,000 Previous Median Price: \$790,000

Based on 270 recorded House sales compared over the last two rolling 12 month periods

Sold Properties

128

Based on recorded House sales within the 12 months (Apr '22 - Mar '23)

Based on a rolling 12 month period and may differ from calendar year statistics



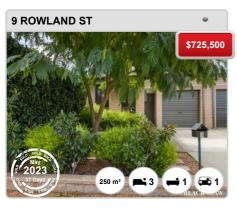
















Prepared on 21/06/2023 by Auction Advantage. © Property Data Solutions Pty Ltd 2023 (pricefinder.com.au)

Auction Advantage

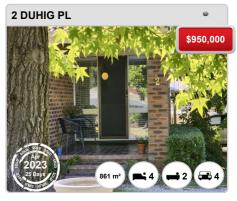


























MACGREGOR - Properties For Rent

Median Rental Price

\$630 /w

Based on 94 recorded House rentals within the last 12 months (Apr '22 - Mar '23)

Based on a rolling 12 month period and may differ from calendar year statistics

Rental Yield

+4.1%

Current Median Price: \$800,000 Current Median Rent: \$630


Based on 128 recorded House sales and 94 House rentals

Number of Rentals

94


Based on recorded House rentals within the last 12 months (Apr '22 - Mar '23)

Based on a rolling 12 month period and may differ from calendar year statistics



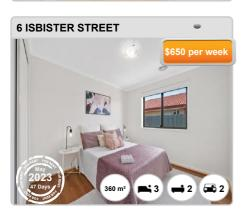
















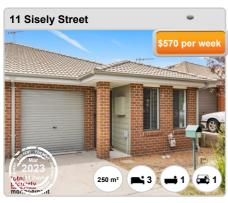
Prepared on 21/06/2023 by Auction Advantage. © Property Data Solutions Pty Ltd 2023 (pricefinder.com.au)









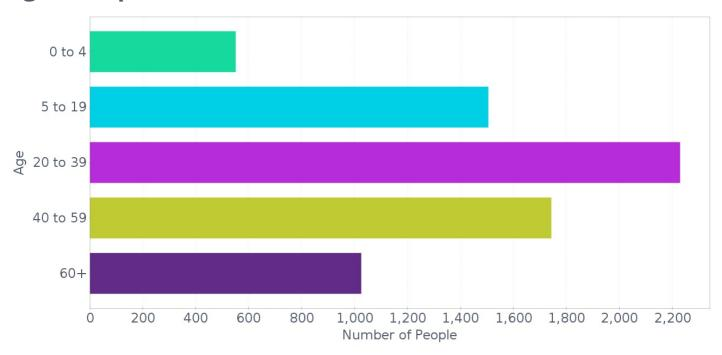




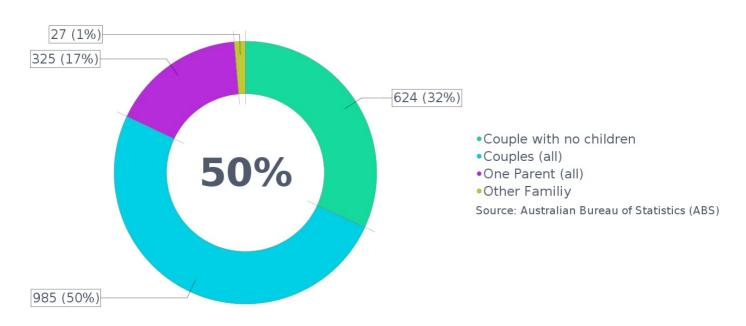




Age of Population (2021)

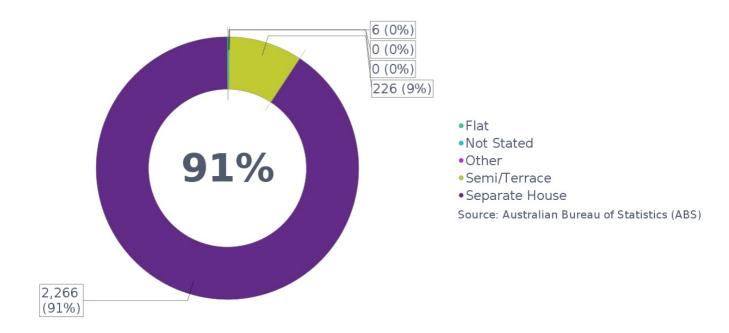


Family Composition (2021)

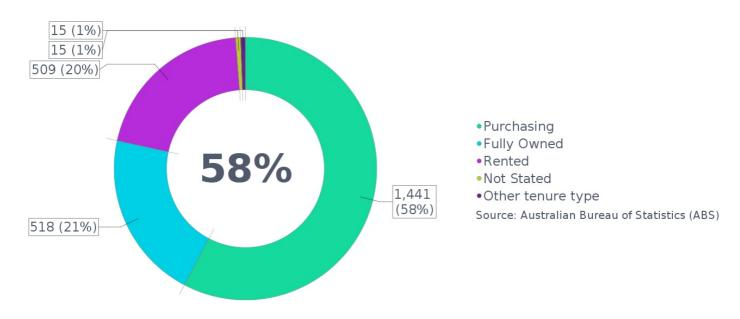




Dwelling Structure (2021)

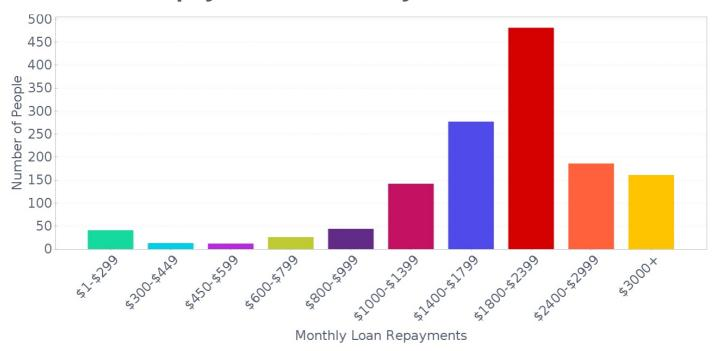


Home Ownership (2021)

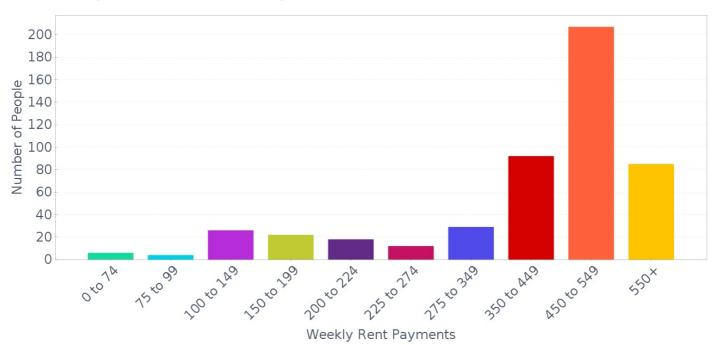




Home Loan Repayments - Monthly (2021)

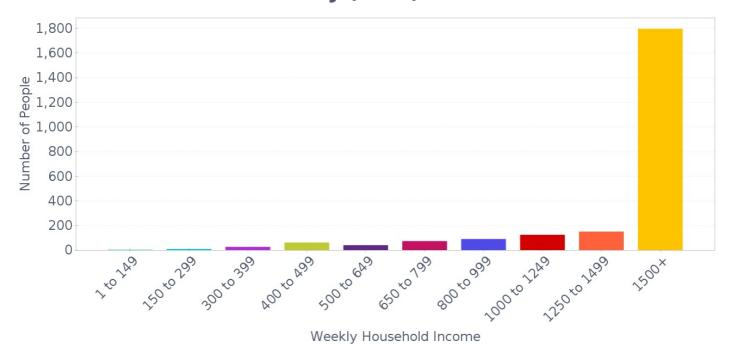


Rent Payments - Weekly (2021)



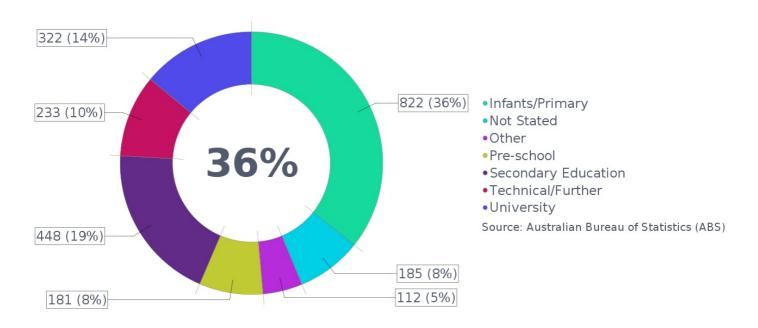


Household Income - Weekly (2021)

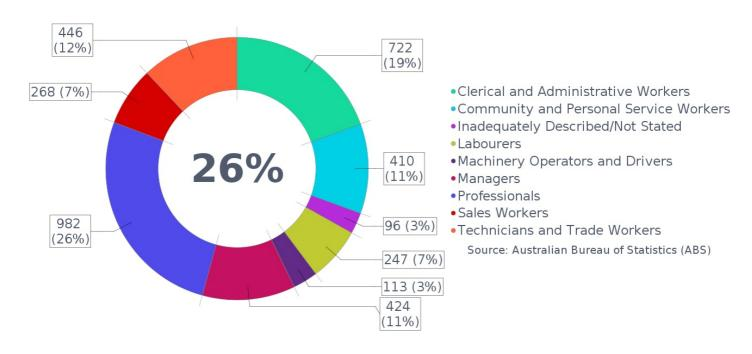




Non-School Qualification: Level of Education (2021)

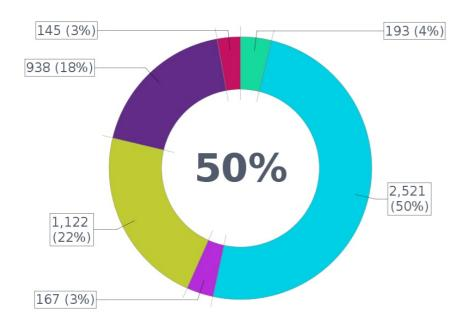


Occupation (2021)





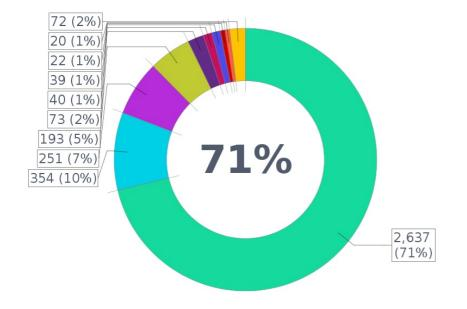
Employment (2021)



- •Employed: away from work
- Full-Time
- · Labour force status not stated
- Not in the labour force
- Part-Time
- Unemployed

Source: Australian Bureau of Statistics (ABS)

Method of Travel to Work (2021)



- •Car (driver)
- · Did not go to work
- •Car (Pas.)
- Bus
- Worked at home
- Motorbike/scooter
- Other two
- Not Stated
- Truck
- Other Categories

Source: Australian Bureau of Statistics (ABS)