SUBURB FLYOVER REPORT

KAMBAH (HOUSE) PREPARED BY: AUCTION ADVANTAGE, PH: 1300347655







KAMBAH - Suburb Map



Prepared on 01/08/2023 by Auction Advantage. © Property Data Solutions Pty Ltd 2023 (pricefinder.com.au)

Auction Advantage 🔊

KAMBAH - Sales Statistics (Houses)

Year	# Sales	Median	Growth	Low	High
2005	221	\$ 325,000	0.0 %	\$ 150,000	\$ 785,000
2006	217	\$ 345,000	6.2 %	\$ 190,000	\$ 910,000
2007	232	\$ 396,750	15.0 %	\$ 105,000	\$ 1,150,000
2008	205	\$ 400,000	0.8 %	\$ 41,500	\$ 895,000
2009	198	\$ 431,750	7.9 %	\$ 290,000	\$ 920,000
2010	170	\$ 479,500	11.1 %	\$ 21,000	\$ 1,000,000
2011	170	\$ 477,750	-0.4 %	\$ 45,000	\$ 980,000
2012	165	\$ 480,000	0.5 %	\$ 160,000	\$ 1,295,000
2013	145	\$ 485,000	1.0 %	\$ 5,000	\$ 1,025,000
2014	182	\$ 475,000	-2.1 %	\$ 76,000	\$ 1,045,000
2015	164	\$ 525,000	10.5 %	\$ 36,000	\$ 1,000,000
2016	172	\$ 522,500	-0.5 %	\$ 99,097	\$ 2,000,000
2017	173	\$ 559,000	7.0 %	\$ 55,500	\$ 1,400,000
2018	213	\$ 550,000	-1.6 %	\$ 183,333	\$ 1,257,000
2019	185	\$ 600,000	9.1 %	\$ 30,000	\$ 1,250,000
2020	242	\$ 650,000	8.3 %	\$ 27,508	\$ 1,400,100
2021	247	\$ 825,000	26.9 %	\$ 63,750	\$ 2,350,000
2022	204	\$ 870,000	5.5 %	\$ 150,000	\$ 1,700,000
2023	54	\$ 841,500	-3.3 %	\$ 660,000	\$ 1,300,000

Median Sale Price \$846k

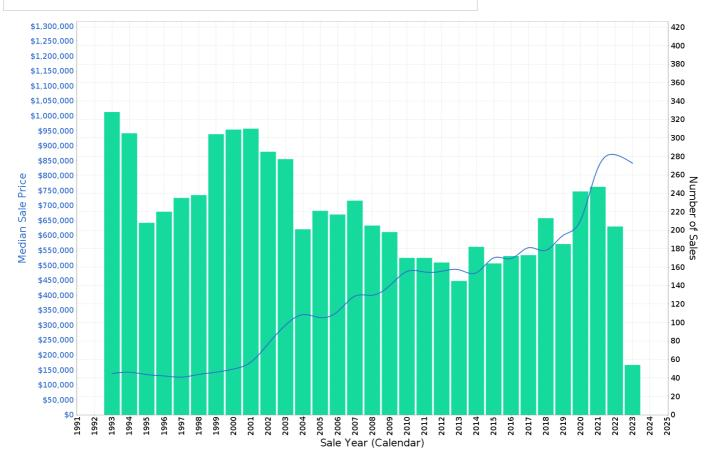
Based on 156 recorded House sales within the last 12 months (Financial Year 2023)

Based on a rolling 12 month period and may differ from calendar year statistics

Suburb Growth

Current Median Price: \$846,500 Previous Median Price: \$905,000

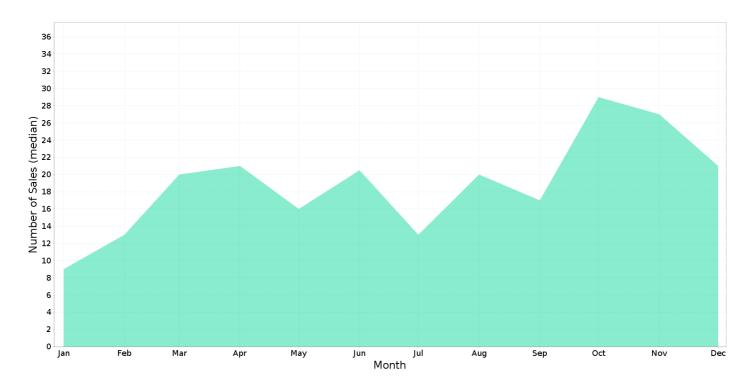
Based on 387 recorded House sales compared over the last two rolling 12 month periods



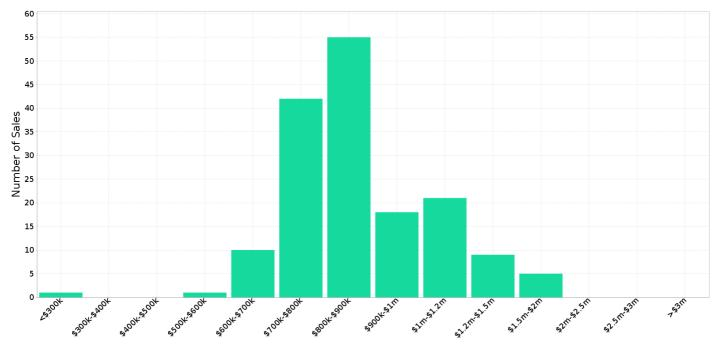
Prepared on 01/08/2023 by Auction Advantage. © Property Data Solutions Pty Ltd 2023 (pricefinder.com.au)



KAMBAH - Peak Selling Periods (3 years)



KAMBAH - Price Range Segments (12 months)

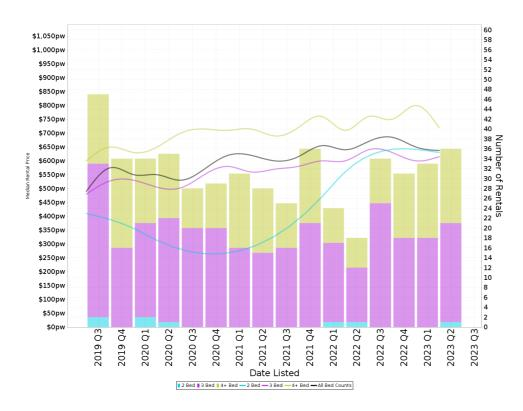


Price Range Segments

Prepared on 01/08/2023 by Auction Advantage. © Property Data Solutions Pty Ltd 2023 (pricefinder.com.au)



Median Weekly Rents (Houses)



Suburb Sale Price Growth



Current Median Price: \$846,500 Previous Median Price: \$905,000 Based on 387 registered House sales compared over the last two rolling 12 month periods.

Suburb Rental Yield

+4.0%

Current Median Price: \$846,500 Current Median Rent: \$650 Based on 134 registered House rentals compared over the last 12 months.

Median Weekly Rents (Units)



Suburb Sale Price Growth

-5.0%

Current Median Price: \$636,500 Previous Median Price: \$670,000 Based on 104 registered Unit sales compared over the last two rolling 12 month periods.

Suburb Rental Yield



Current Median Price: \$636,500 Current Median Rent: \$535 Based on 42 registered Unit rentals compared over the last 12 months.

Prepared on 01/08/2023 by Auction Advantage. © Property Data Solutions Pty Ltd 2023 (pricefinder.com.au)



KAMBAH - Recently Sold Properties

Median Sale Price \$846k

Based on 156 recorded House sales within the last 12 months (Financial Year 2023)

Based on a rolling 12 month period and may differ from calendar year statistics

Suburb Growth -6.5%

Current Median Price: \$846,500 Previous Median Price: \$905,000

Based on 387 recorded House sales compared over the last two rolling 12 month periods

Sold Properties 156

Based on recorded House sales within the 12 months (Financial Year 2023)

Based on a rolling 12 month period and may differ from calendar year statistics

32 SYMERS ST





\$825,000

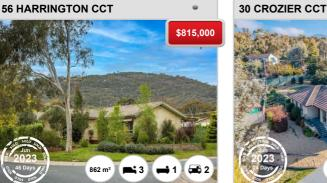




.

a 2










Prepared on 01/08/2023 by Auction Advantage. © Property Data Solutions Pty Ltd 2023 (pricefinder.com.au)











÷





145 LEARMONTH DR \$1,100,000 **2** 983 m² 3 hunn











φ.



÷

Prepared on 01/08/2023 by Auction Advantage. © Property Data Solutions Pty Ltd 2023 (pricefinder.com.au)



KAMBAH - Properties For Rent

Median Rental Price \$650 /w

Based on 134 recorded House rentals within the last 12 months (Financial Year 2023)

Based on a rolling 12 month period and may differ from calendar year statistics

Rental Yield

+4.0%

Current Median Price: \$846,500 Current Median Rent: \$650

Based on 156 recorded House sales and 134 House rentals compared over the last 12 months

Number of Rentals

Based on recorded House rentals within the last 12 months (Financial Year 2023)

Based on a rolling 12 month period and may differ from calendar year statistics



















Prepared on 01/08/2023 by Auction Advantage. © Property Data Solutions Pty Ltd 2023 (pricefinder.com.au)















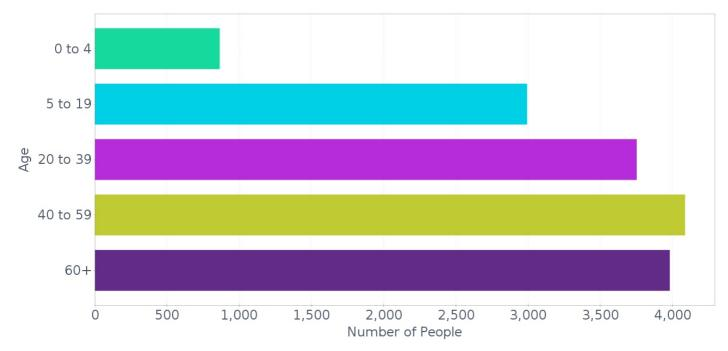




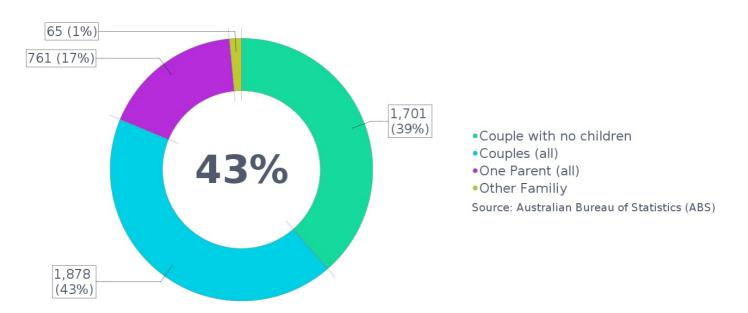




Age of Population (2021)



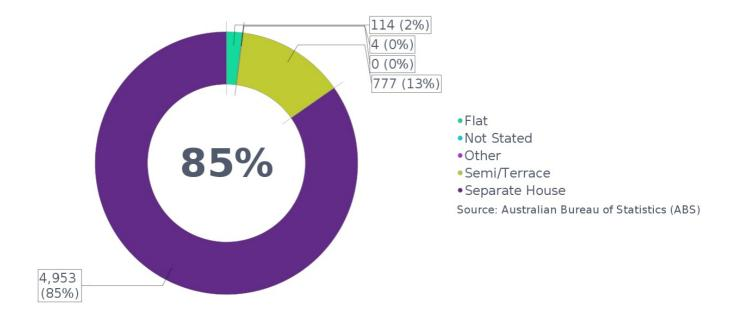
Family Composition (2021)



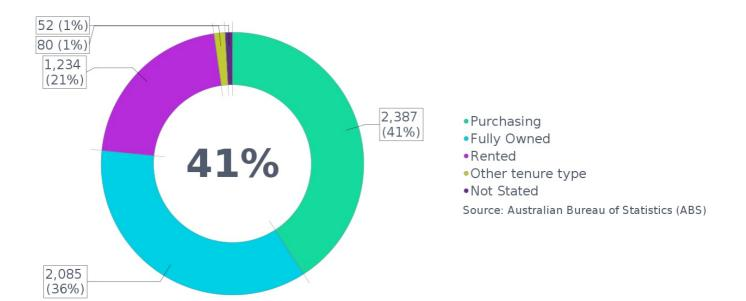
Prepared on 01/08/2023 by Auction Advantage. © Property Data Solutions Pty Ltd 2023 (pricefinder.com.au)



Dwelling Structure (2021)



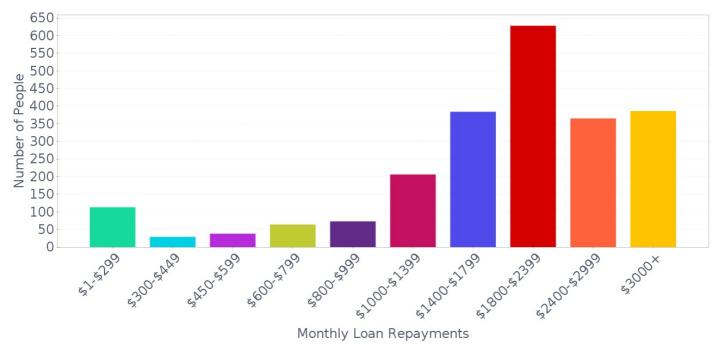
Home Ownership (2021)



Prepared on 01/08/2023 by Auction Advantage. © Property Data Solutions Pty Ltd 2023 (pricefinder.com.au)



Home Loan Repayments - Monthly (2021)



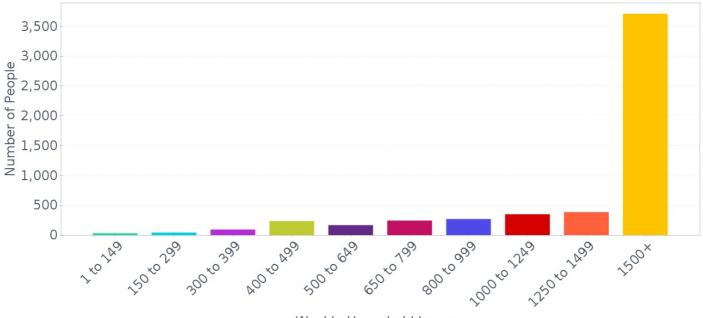
Rent Payments - Weekly (2021)



Prepared on 01/08/2023 by Auction Advantage. © Property Data Solutions Pty Ltd 2023 (pricefinder.com.au)



Household Income - Weekly (2021)

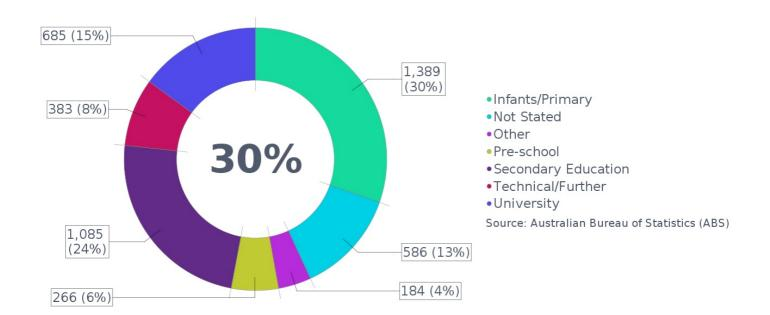


Weekly Household Income

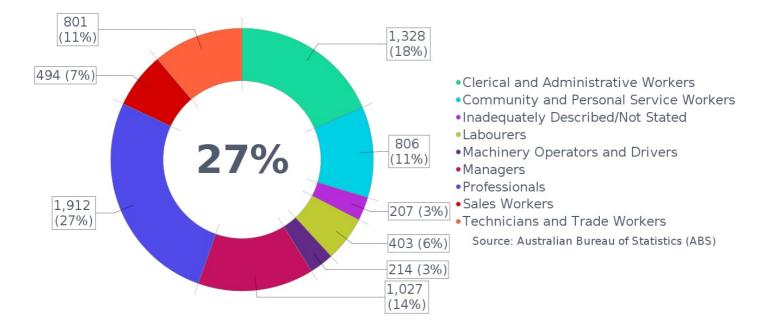
Prepared on 01/08/2023 by Auction Advantage. © Property Data Solutions Pty Ltd 2023 (pricefinder.com.au)



Non-School Qualification: Level of Education (2021)



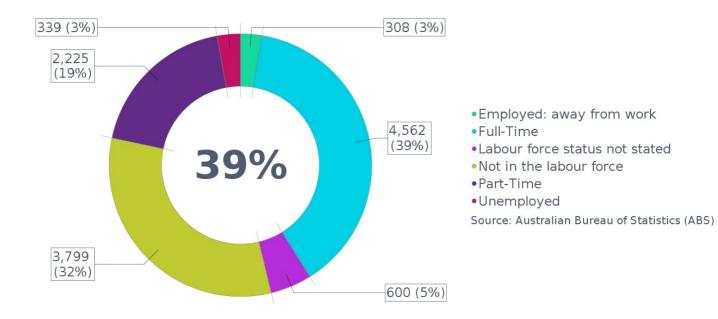
Occupation (2021)



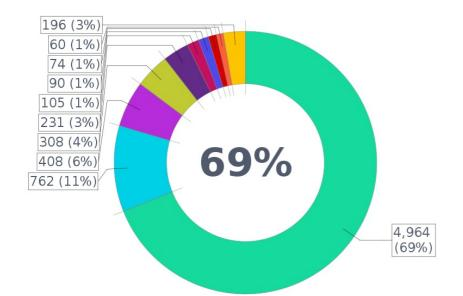
Prepared on 01/08/2023 by Auction Advantage. © Property Data Solutions Pty Ltd 2023 (pricefinder.com.au)



Employment (2021)



Method of Travel to Work (2021)



- •Car (driver)
- Did not go to work
- •Car (Pas.)
- •Bus
- Worked at home
- Bicycle
- Motorbike/scooter
- Walked only
- •Other two
- Other Categories

Source: Australian Bureau of Statistics (ABS)

Prepared on 01/08/2023 by Auction Advantage. © Property Data Solutions Pty Ltd 2023 (pricefinder.com.au)